

# The Attentional Blink Provides Episodic Distinctiveness: Sparing at a Cost

Brad Wyble

Massachusetts Institute of Technology

Howard Bowman

University of Canterbury

Mark Nieuwenstein

University of Groningen

The attentional blink (J. E. Raymond, K. L. Shapiro, & K. M. Arnell, 1992) refers to an apparent gap in perception observed when a second target follows a first within several hundred milliseconds. Theoretical and computational work have provided explanations for early sets of blink data, but more recent data have challenged these accounts by showing that the blink is attenuated when subjects encode strings of stimuli (J. Kawahara, T. Kumada, & V. Di Lollo, 2006; M. R. Nieuwenstein & M. C. Potter, 2006; C. N. Olivers, 2007) or are distracted (C. N. Olivers & S. Nieuwenhuis, 2005) while viewing the rapid serial visual presentation stream. The authors describe the episodic simultaneous type, serial token model, a computational account of encoding visual stimuli into working memory that suggests that the attentional blink is a cognitive strategy rather than a resource limitation. This model is composed of neurobiologically plausible elements and simulates the attentional blink with a competitive attentional mechanism that facilitates the formation of episodically distinct representations within working memory. In addition to addressing the blink, the model addresses the phenomena of repetition blindness and whole report superiority, producing predictions that are supported by experimental work.

*Keywords:* attentional blink, temporal attention, working memory, computational model, visual attention

*Supplemental materials:* <http://dx.doi.org/10.1037/a0013902.supp>

Encoding information into working memory is a fundamental part of our ability to interact effectively with the world. By temporarily buffering information in a working memory store, cognitive processes can continue to utilize stimuli that are no longer available in the environment. However, there are limitations to the rate at which we can sample visual stimuli for representation in working memory. One key limitation of this encoding process may be the rate at which discrete stimuli can be encoded into discrete representations. When two visual displays are presented within less than 100 ms of each other, behavioral evidence suggests a failure to encode the two stimuli as separate events (Allport, 1968; Shallice, 1964; cf. VanRullen & Koch, 2003). However, at temporal separations of 100–400 ms, a different limitation is revealed; observers will often fail to report the second stimulus,

an effect known as the attentional blink (Raymond, Shapiro, & Arnell, 1992).

According to a recently proposed computational model called the simultaneous type, serial token (STST) account (Bowman & Wyble, 2007), the attentional blink is a reflection of a mechanism intended to divide working memory representations into discrete tokens (i.e., episodic memory representations). In this view, forming a token for a first target suppresses the selection of new target stimuli to prevent the latter targets from being integrated with the first target's working memory representation. However, several recent studies have provided evidence that challenges this view by showing that observers can accurately report the identities of several target items presented in direct succession without suffering an attentional blink (Kawahara, Kumada, & Di Lollo, 2006; Nieuwenstein & Potter, 2006; Olivers, van der Stigchel, & Hulleman, 2007).

These results suggest that attention must use a more flexible mechanism for mediating attentional deployment than that described by STST. To accommodate these new findings, we propose the episodic simultaneous type, serial token (eSTST) model. In the present study, we show that this revised model of temporal attention and working memory is capable of explaining the recent findings that challenged STST, addressing both the attentional blink and prolonged sparing within the same model. In addition, the model provides new predictions that suggest that the ability to report the identities of several consecutive target items should come at a cost to episodic distinctiveness. The results from three experiments reported here show that this cost can be measured in increased repetition blindness, order errors, and temporal conjunc-

---

Brad Wyble, Department of Brain and Cognitive Sciences, Massachusetts Institute of Technology; Howard Bowman, Centre for Cognitive Neuroscience and Cognitive Systems, University of Canterbury, Canterbury, United Kingdom; Mark Nieuwenstein, Department of Experimental and Work Psychology, University of Groningen, Groningen, the Netherlands.

This research is funded by Engineering and Physical Sciences Research Council Grant GR/S15075/01 and National Institutes of Health Grant MH47432 and with support from the Gatsby Charitable Foundation. We wish to thank Srivas Chennu, Patrick Craston, Mary Potter, Christina Rossi, and Dinkar Sharma for advice in preparing this article.

Correspondence concerning this article should be addressed to Brad Wyble, 46-4127, Department of Brain and Cognitive Sciences, Massachusetts Institute of Technology, Cambridge, MA 02139. E-mail: [bwyble@gmail.com](mailto:bwyble@gmail.com)

tions. Finally, we take advantage of the neurally inspired implementation of eSTST to predict neural activity that can be verified at the single-neuron level in primate working memory experiments.

### Empirical Background

Rapid serial visual presentation (RSVP) has been used extensively to study the temporal properties of visual perception (Chun & Potter, 1995; Kanwisher, 1987; Potter, 1976; Raymond et al., 1992; Reeves & Sperling, 1986; Weichselgartner & Sperling, 1987). In this paradigm, subjects view a sequence of rapidly presented (e.g., 10-s) stimuli, generally at the center of a display, with each item masking the one that came before it. Because each item is rapidly masked, incoming information has to be encoded rapidly or it will be lost. The attentional blink arises in such a presentation when observers have to detect or identify two target items embedded in an RSVP sequence of distractor items (e.g., Broadbent & Broadbent, 1987; Raymond et al., 1992). A common version of such a dual-target paradigm is shown in Figure 1A. In this task, the observer has to report the identities of two letters embedded in an RSVP sequence of digits. The results from this type of task typically show that Target 2 (T2) performance is largely unimpaired if presented at Lag 1 (i.e., when T2 immediately follows Target 1 [T1]) but is sharply impaired at Lag 2 (i.e., with one intervening distractor) and recovers over the next several hundred milliseconds.

### The STST Model

The STST model is a neural network that describes the process of extracting and then encoding specific targets from a temporal stream of stimuli in a way that preserves their temporal order.

*Types and tokens.* STST is based on the premise that visual working memory uses both *types* and *tokens* (e.g., Kanwisher, 1987; Mozer, 1989) operating in two stages (Chun, 1997b; Chun & Potter, 1995). Token-based memory systems provide an episodic context that allows encoding of temporal order and repetitions, neither of which is easily realized in simpler buffer maintenance accounts (Deco, Rolls, & Horwitz, 2004; see Bowman & Wyble, 2007, for a more extensive discussion).

Types constitute a semantically organized representational work space within which visual input is analyzed to extract features, objects, and concepts. However, types cannot represent instance-specific (episodic) memories. In fact, types are not directly stored in working memory at all; these nodes are active only during encoding and retrieval. This facet of the model is critical in permitting repetitions of an already stored item to be processed.

Tokens store episodic working memory representations. A single stored token contains a pointer to a type, which can later be used to retrieve the content of the memory by reactivating the type node. This system inherently represents temporal order; any type bound to Token 1 is considered to be encoded before a type bound to Token 2.

*Temporal attention.* According to the STST model (Bowman & Wyble, 2007), Lag 1 sparing and enhanced processing of the T1 + 1 item (Chua, Goh, & Han, 2001) indexes a temporal window of attentional enhancement that is triggered upon detection of T1. This window of attentional enhancement is considered to reflect a similar mechanism as that involved in transient attention (Muller & Rabbitt, 1989; Nakayama & Mackeben, 1989; Yeshurun & Carrasco, 1999; see also Nieuwenhuis, Gilzenrat, Holmes, & Cohen, 2005; Shih, 2008). The brief episode of attentional enhancement is reflected in the finding that detection and identification of a masked visual target is substantially improved when the target appears within about 50–150 ms of the onset of a highly salient stimulus. Consistent with this interpretation of sparing, Wyble, Bowman, and Potter (in press) showed that identification of a categorically defined target that appears in a dynamic display of distractor items is improved if the target appears within a window of 200 ms or less from a preceding target. Further support for this theory is suggested by the finding that sparing occurs even when a distractor item is presented between two RSVP targets, provided that the targets appear at a stimulus onset asynchrony (SOA) of about 100 ms or less (Bowman & Wyble, 2007; Nieuwenhuis, Gilzenrat et al., 2005; Potter, Staub, & O'Connor, 2002). Thus, sparing appears to reflect a spatiotemporally constrained window of attentional enhancement that is deployed in response to detection of a potentially relevant stimulus.

The transition from sparing to the attentional blink results from the end of the initial transient attentional episode and the suppression of further attention until the T1 has been encoded. In particular, STST assumes that working memory encoding suppresses transient attention to new information to protect the ongoing processing of T1. Thus, transient attention elicited by T1 allows both T1 and any shortly following T2 (e.g., Lag 1) to be selected and encoded into short-term memory. However, once working memory encoding of T1 is under way, the allocation of attention to new inputs is suppressed, giving rise to the attentional blink.

### A Shift in the Empirical Landscape

Although STST explained many of the hallmark effects observed in studies of the attentional blink, recent work has provided several new findings that seem problematic for the model. In particular, these studies identified a number of manipulations that attenuate the blink in ways not foreseen by STST or most of the competing attentional blink accounts. The common denominator of these manipulations is that encoding a target presented during the attentional blink window is in fact easy as long as that target is

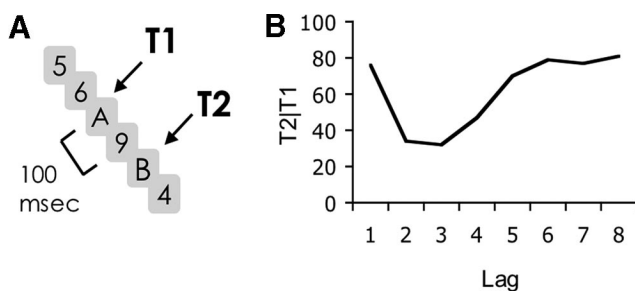


Figure 1. (A) The letters-in-digits paradigm. Time is represented from top to bottom in this diagram. The lag between Target 1 (T1) and Target 2 (T2) is varied from 1 (no intervening distractors) to 8 (seven distractors). Lag 2 is depicted here. (B) Detection of T2 in trials in which T1 was perceived exhibits an attentional blink in data from Chun and Potter (1995).

directly preceded by an item that can assist it in triggering attention or allows the attentional response triggered by T1 to be sustained. Thus, a T2 presented during the attentional blink can be reported without much difficulty if it is preceded by an item that captures attention because it matches the target template (Nieuwenstein, 2006; Nieuwenstein, Chun, van der Lubbe, & Hooge, 2005; Olivers et al., 2007). Similarly, there are findings indicating that sustained attention can alleviate the attentional blink. In particular, Nieuwenstein and Potter (2006) reported that a string of six consecutive items can be encoded without an obvious blink. When the same stimulus string was viewed in partial report condition (i.e., reporting targets of only a particular color), the standard blink effect was observed even though subjects were then asked to encode only two of the six targets. Subsequent work demonstrated that this effect generalizes to any uninterrupted series of targets, even if presented among distractors (see Figure 2). This phenomenon has been called *spreading the sparing*, for the way in which Lag 1 sparing seems to be extended across an arbitrarily long sequence of targets (Kawahara, Kamada, & Di Lollo, 2006; Olivers, van der Stigchel, & Hulleman, 2007).

Thus, it cannot be the case that the attentional blink is the result of limited ability to encode multiple targets if observers can encode three targets in the same time as they would otherwise fail to encode two. Accounts that describe the blink as a competition between T1 and T2 (Dehaene, Sergent, & Changeux, 2003) or describe more general notions of limited cognitive resources (Kranzloch, Debener, Maye, & Engel, 2007) are difficult to reconcile with findings of spreading of sparing and whole report superiority. Furthermore, in the experiments described above, the subject does not know which type of trial (i.e., TTT or TDT) was about to occur. Consequently, explanations involving a pretrial allocation of attention (e.g., the overinvestment hypothesis described by Olivers & Nieuwenhuis, 2006) cannot be used to explain spreading of sparing because trials were presented in a mixed block.

The critical question posed by these data is this: If subjects can encode sequences of successive targets without suffering an attentional blink, why does the blink occur when they attempt to encode two temporally discrete targets separated by distractors? The eSTST model proposes that our visual system is designed to flexibly mediate the allocation of attention; an uninterrupted sequence of

targets can be encoded, but if there is a gap in the targets, attention is briefly switched off to divide the encoding process into two sequential episodes. This behavior emerges dynamically through a regulatory circuit that we describe in this work.

### What's New in eSTST?

The model we describe is structurally similar to STST, consisting of types, tokens, and a temporal attention mechanism. However, these three elements now interact to produce a competitive regulation of attention. The deployment of attention at any point is controlled by competing inhibitory and excitatory connections from working memory encoding and target input, respectively (see Figure 3). This implementation allows each target in a string of consecutive targets to sustain a recurrent excitation of attention. However, if no new target arrives at the input layer during a period of 200 or more ms after the onset of the preceding target, the ongoing consolidation of preceding target information succeeds in suppressing attention. When this occurs, a subsequent target receives no amplification and is less able to reactivate attention. As a result, targets following a gap in a target string are frequently missed (see Figure 4).

A second important modification concerns the allocation of tokens. In STST, it was assumed that token binding is initiated in sequence, such that a second token can only begin after the first had completed. This mechanism attempted to allocate one type per token. However, two targets could bind to a single token in the particular case of Lag 1 presentation, with the consequent sacrifice of temporal order information about which came first. Extending this implementation to sparing of four consecutive targets predicts that no order information is preserved among them, and this is not the case, as we see below.

In eSTST, tokens are more strictly defined; each token can bind to one target only, as described by the original definitions of a visual token (Kanwisher, 1991; Mozer, 1989). If multiple targets arrive at the input nodes more rapidly than they can be encoded, the system allows multiple tokens to be bound in a staged fashion, with Token 1 completing first, Token 2 second, and so on. Thus, in eSTST, the tokens are serial in the order that their encoding is completed.

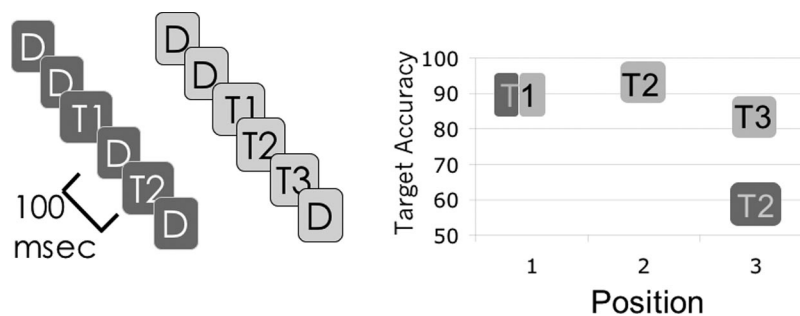


Figure 2. In the data of Olivers et al. (2007), the attentional blink is observed for a second target that is separated from the first target by a distractor (i.e., the dark-gray condition). However, if that intervening distractor is replaced by a target, subjects exhibit sparing of the last target (i.e., the light-gray condition). T = target; D = distractor.

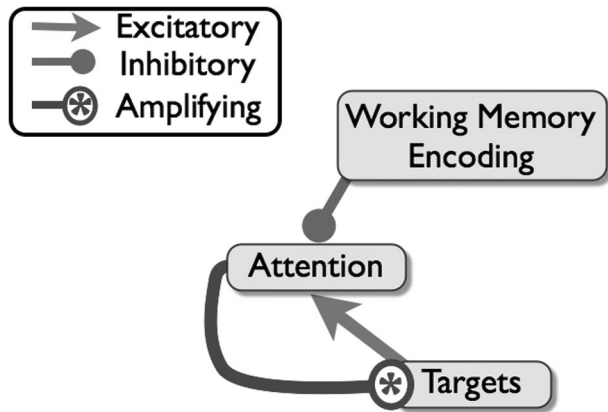


Figure 3. Competitive regulation of attention. Bottom-up target input attempts to trigger attention while encoding processes attempt to shut off attention. A color version of this figure is available on the Web in the supplemental materials.

### Modeling Methods

The model has five major components, as shown in Figure 5: *input nodes*, in which input is presented; *type nodes*, which represent the identities of targets as they are being encoded into working memory; *binding pool* and *tokens*, which store episodic representations of targets in working memory; and finally the *blaster*, a node that mediates the deployment of attention. The description given here is simplified; all of these elements are formally described in Appendix A, and simulation code is available online at <http://www.bradwyble.com/research/models/eSTST>. All nodes in the model are simple linear accumulators, with activity that decays to zero over time according to the following equation:

$$a_{(t)} = a_{(t-1)} \times \text{decay} + \text{input}_{(t)}$$

In the equation,  $a_{(t)}$  represents the activation of a node at a particular time, which is the sum of its previous activation,  $a_{(t-1)}$ , multiplied by a decay rate and a combination of excitatory and inhibitory input. Some nodes excite themselves and can sustain their own activation, which allows information to be stored in working memory.

Connections between nodes are excitatory or inhibitory, with the exception of the blaster's attentional amplification. All connections in the model are nonmodifiable; only the activation level of nodes can change. A trial is simulated in time steps. Each step corresponds to 10 ms. There are no random factors or noise; given the same parameters, every simulation produces the same output.

### Input: A Sequence of Targets and Distractors

Targets or distractors are presented at each time step by activating one of the input nodes (for simplicity, all distractors are represented by a single node). Target inputs vary systematically in strength over a range of values, reflecting variation in the relative effectiveness of different combinations of targets and masks. It is this variance in strength that explains why some T2s are able to survive the blink and why some T1s are missed.

When a given item is presented to the model, the corresponding input node is clamped to a designated value. At the end of the stimulus, this input node rapidly decays back to zero because of masking from the following item in the RSVP stream. Items followed by a blank in the stream decay more slowly during the blank interval, representing persistence in iconic memory in the absence of a backward mask. Figure 6 illustrates the activation traces of target input nodes for different conditions.

In eSTST, a task demand mechanism specifies the set of targets by inhibiting distractor nodes, preventing them from activating type nodes. In this way, distractors provide masking of targets but do not enter the encoding stage. This aspect of the model has important implications that will be brought out in the discussion.

### Output: Identity and Temporal Order of Targets

The output of the eSTST model is measured at the end of a simulation to retrieve both the identity and the order of items that are stored in working memory. For each token that has been encoded into working memory, the type node that is bound to that token is retrieved. If two tokens are bound to the same type, the model is considered to have encoded a repetition of that type. The order of reported items is determined by the order of the tokens that represent them. Token 1 is reported first, Token 2 reported second, and so on.

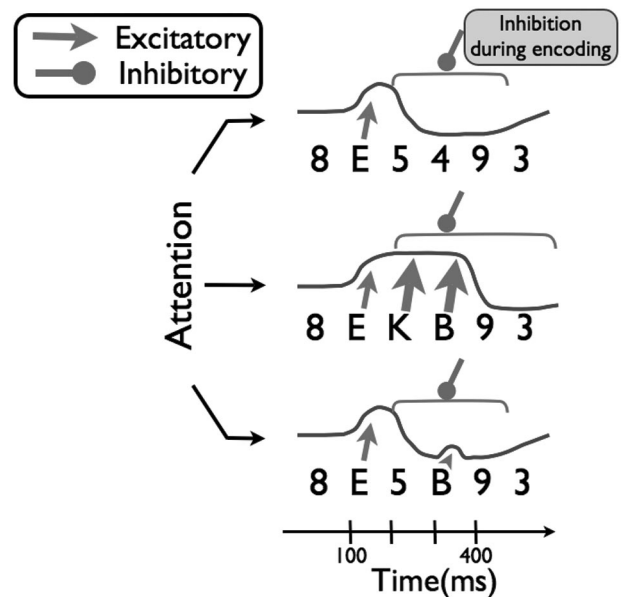


Figure 4. Schematic demonstration of the competitive regulation of attention for a single letter target among a series of distractors (top), three targets in a row (middle), and two targets separated by a distractor (bottom). Attention begins at a baseline level and can be shifted upward or downward depending on whether excitation from targets or suppression from ongoing encoding is dominating the competition. For three targets in a row, the suppression elicited from the first target onward is counteracted by the amplified excitation from T2 and T3. However, an intervening distractor provides sufficient time for attention to be suppressed, producing an attentional blink for the following target. A color version of this figure is available on the Web in the supplemental materials.



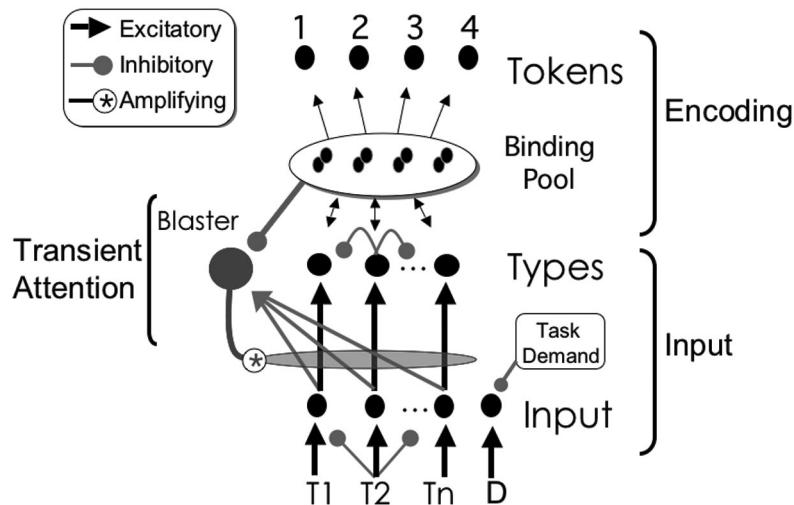


Figure 5. Schematics of the full episodic simultaneous type, serial token model. Input from early visual areas excites input nodes, and feedforward inhibition simulates backward masking. Task demand represents the influence of task instructions in specifying the category of targets and acts by inhibiting distractor nodes, preventing them from entering working memory and triggering attention. Inhibition between type nodes simulates weak interference between coactive type representations. T = target; D = distractor. A color version of this figure is available on the Web in the supplemental materials.

### Temporal Attention: The Blaster

The model is predicated on the idea of a rapid and transient deployment of attention in response to a target. This attentional resource is nonspecific, meaning that when active, it amplifies all input in a manner similar to neuromodulation (e.g., by norepinephrine as modeled by Nieuwenhuis, Gilzenrat et al., 2005). This is implemented by the so-called blaster, a single node that receives excitatory input from all of the target input nodes and, in turn, provides attention to all input nodes. In addition, the blaster receives inhibitory input from the token layer, and it is the competition between excitatory and inhibitory inputs that determines whether a target triggers the blaster.

### Working Memory Encoding

The goal of encoding, on each trial, is to encode all targets into working memory in the order in which they occur, including repetitions. Encoding occurs by binding types to tokens. These bindings are stored by holding an attractor state in self-excitatory nodes. Such attractors have the advantage that they can store information without Hebbian synaptic modification, which has not been found to occur rapidly enough to support encoding and subsequent retrieval in tasks such as this. Storing information in attractors is a common approach in working memory models (e.g., Deco et al., 2004; Hasselmo & Stern, 2006) and is consistent with findings of sustained neural activity in monkeys performing working memory tasks (Miller, Erickson, & Desimone, 1996).

### Binding a Type to a Token

To encode the occurrence of an item into working memory, such as the letter *J* in an RSVP stream of digits, the activated type node corresponding to *J* is bound to Token 1. This binding represents

the fact that *J* was seen and that it was the first target encountered in the stream.

This encoding requires storing a link from a type to a token. In the model, a population of nodes, referred to as the binding pool (Bowman & Wyble, 2007), stores these links by selectively activating nodes that correspond to specific combinations of type and token. For example, in Figure 7, the binding unit labeled J/1 stores a binding between Type J and Token 1. (We address the scalability of this solution in Appendix A.) At the beginning of a trial, both tokens are available, but the system selectively binds the first target to Token 1.

Binding occurs when a type node is sufficiently active to excite corresponding nodes in the binding pool (J/1 and J/2 in this example), which race to threshold. The encoding system is configured such that input to J/1 has a slight advantage over input to J/2, and this ensures that binding units corresponding to Token 1 will reach threshold before those corresponding to Token 2. When any of these binding units reaches threshold, three things happen: (a) the binding unit enters a self-excitatory attractor, sustaining its

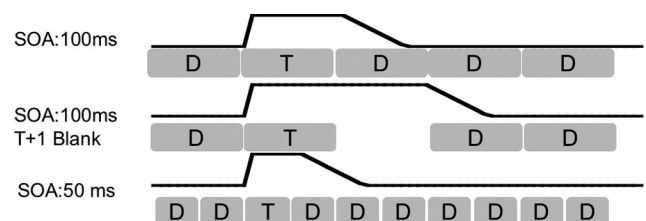


Figure 6. The profile of input nodes for different configurations used in simulations, including a target presented at 100-ms stimulus onset asynchrony (SOA), a target with the same SOA followed by a blank, and a target presented at 50-ms SOA. T = target; D = distractor.

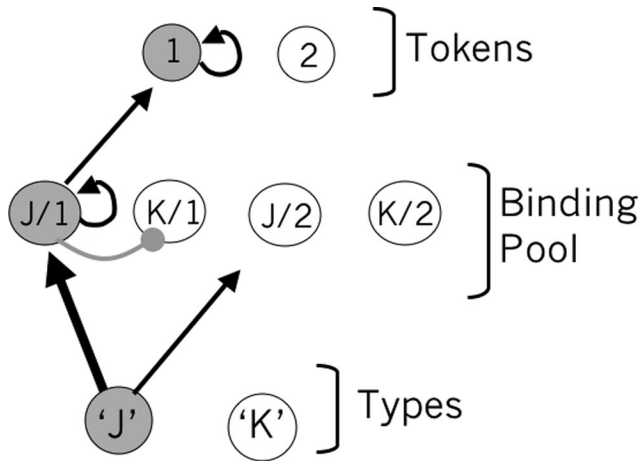


Figure 7. The binding pool contains nodes selective for conjunctions of types and tokens. In this example, Type J is being bound to Token 1. When encoding is complete, self-excitatory connections will sustain the activation in the binding pool and Token 1.

own activation until retrieval; (b) the binding unit excites its corresponding token, serving as a pointer that an item is stored in working memory; and (c) the binding unit inhibits other binding pool nodes corresponding to the same token, thereby preventing other items from binding to the same token for the duration of the entire trial. As a result, the system will have bound the first target to the first token.

**Binding multiple types.** Multiple types can be in the binding process simultaneously, but one of the binding units will reach threshold first, encoding the winning type into Token 1. The remaining types will continue binding to remaining tokens, with Token 2 completing next. However, this race model of encoding is prone to order errors; a strongly activated T2 can beat a weaker T1 if they are presented closely in time. This confounding of activa-

tion strength with perceived target order in RSVP is similar to that proposed by Reeves and Sperling (1986). If the system is to infallibly encode the order of two stimuli, it is necessary that the second target begin encoding only after the first target is finished processing. We argue that the inhibition of the blaster (and therefore the attentional blink itself) exists precisely to impose this temporal segregation of target encoding.

There is weak lateral inhibition between type nodes, which reflects the interference of processing multiple items at the same time. This inhibition is not involved in the attentional dynamics that result in the blink; however, this interference is important for simulating costs of encoding multiple items within the same attentional episode, such as the T1 impairment at Lag 1, which we discuss below.

**Sustaining types during encoding.** During encoding, the model sets up a temporary recurrent circuit between the binding pool and type nodes until encoding is completed. To implement this recurrence, we add gate nodes to the binding pool units. Thus, each binding unit is actually a *gate-trace* pair of nodes, as shown in Figure 8A (denoted G and T, respectively). During encoding, the gate node is active, passing activation from the type node to the trace node, but also provides recurrent activation back to the type node, producing a temporary attractor state.

The temporal dynamics of encoding a single target are shown in Figure 8B. The type node is initially excited by target input with the help of the blaster. The gate node is excited by the type node, and recurrent excitation between gate and type establishes a temporary attractor state. The goal of encoding, however, is to store the item without committing the type node. Therefore, the trace node slowly accrues activation until it crosses threshold, at which point it inhibits the gate, shutting off the attractor. When this occurs, the type is no longer required, and without feedback from the gate node, the type node's activation rapidly decays back to baseline. This is a point of departure from the STST account of Bowman and Wyble (2007), which used a different mechanism to sustain type nodes for encoding.

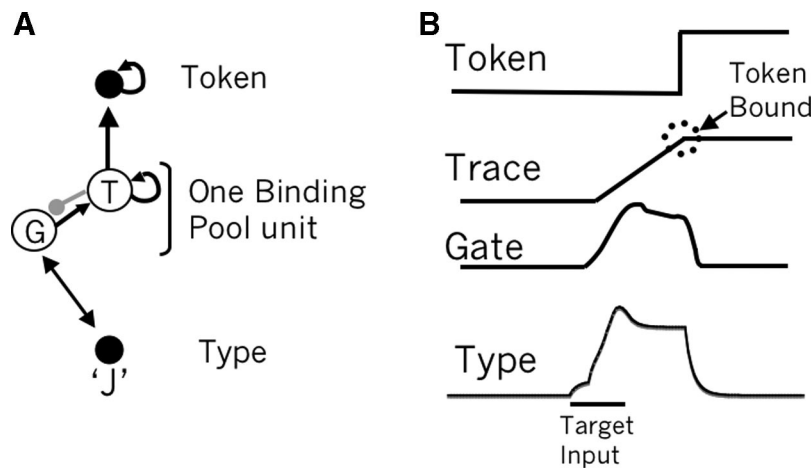


Figure 8. (A) Encoding involves a temporary recurrent circuit between a type node and a gate node in the binding pool. (B) The temporal dynamics of binding for a single target. The elevated portion of activation for the type and gate nodes reflects the recurrent attractor state between them that is cut off abruptly when the token is bound (see Appendix A for more detail). T = trace; G = gate.

### Types and Repetitions

A type node can be used only to process one instance of a target at a time. If a repetition of a target occurs while a prior instance of the same target is still being encoded, the new input simply enhances the activation of the already active type node. This facilitates encoding of the previous instance of the target but does not initiate encoding of a new token. Only if the previous encoding had been completed when the repetition arrives can the system encode a new instance of the target. This property of the binding process gives rise to repetition blindness during RSVP.

### Delay of Attentional Deployment

All but one parameter were fixed for all of the simulations described below. The onset of the blaster is subject to a delay parameter corresponding to the difficulty of target detection. For targets defined by category, such as letters in a digit stream, this delay is set to 40 ms. For whole report, which requires no target discrimination, the delay is set to 10 ms.

### Data Addressed

The eSTST model is validated against a spectrum of data from different experiments. All of the following phenomena are replicated with the same model and parameter settings, except in the case of whole report, which has unique task instructions.

*The attentional blink.* T2 accuracy is impaired for 200–400 ms following accurate report of a T1 with strong sparing of T2 at Lag 1 (Chun & Potter, 1995; Raymond et al., 1992).

*The role of posttarget blanks.* The blink is attenuated by blanks after either T1 (Chun & Potter, 1995; Seiffert & Di Lollo, 1997) or T2 (Giesbrecht & Di Lollo, 1998).

*The cost of Lag 1 sparing.* T1 accuracy is impaired at Lag 1, and swaps of temporal order are frequent at Lag 1 (Chun & Potter, 1995).

*Lag 2 sparing at 20 items per second.* Sparing is a function of the temporal separation between one item and the next. For RSVP at an SOA of about 50 ms, sparing of T2 is evident at Lag 2 (Bowman & Wyble, 2007).

*Spreading of sparing.* When a string of three or four consecutive targets are presented, the entire sequence is spared, eliminating the blink and producing best performance for the second target presented (Kawahara et al., 2007; Olivers et al., 2007).

*Cuing.* During the blink, if two targets are presented in rapid succession, the second one has improved accuracy (Nieuwenstein, 2006; Olivers et al., 2007).

*Whole report.* When there are no distractors in the RSVP stream, there is a first-target advantage, as opposed to a second-target advantage found in spreading of sparing (Nieuwenstein & Potter, 2006).

## Simulation Results and Discussion

### Encoding a Target Into Working Memory

When a type node is activated by bottom-up input, it is encoded into working memory through the allocation of a token. The dynamics of this process can be seen in Figure 9, in which a single target is presented for 100 ms, amid a stream of distractors,

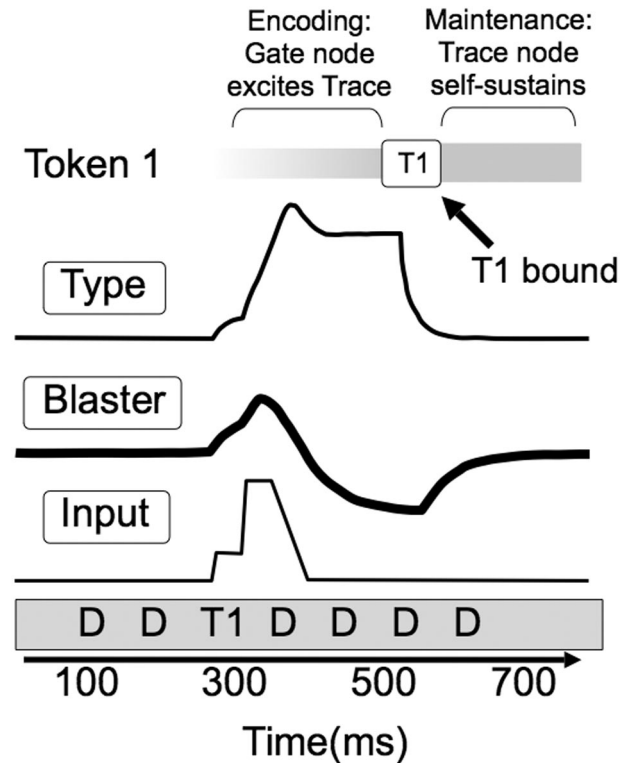


Figure 9. Schematic of encoding a single target from a rapid serial visual presentation stream. From bottom to top: The input layer is first activated, triggering the blaster, which amplifies the input (visible as a stepwise increase in input strength). The type node is initially excited by bottom-up input and is sustained during encoding, represented abstractly with a gray bar at the top of the figure. Note that the blaster is strongly suppressed by ongoing encoding and then recovers to baseline. T = target; D = distractor.

producing the following sequence of events: (a) The input node excites the type node and the blaster. The blaster is rapidly triggered, which strongly amplifies further input to the type node. (b) The type node initiates token allocation, entering a temporary attractor state with the token. This attractor state sustains its activation while token activation increases over the following 200–400 ms. During encoding, suppression of the blaster can be observed as a negative shift in its activation. (c) When one of the trace nodes crosses a self-sustaining threshold, the attractor state is terminated, and the type node decays back to baseline. For the remainder of the trial, the token stays allocated, and the target is successfully encoded into working memory as Token 1.

### Encoding Multiple Targets

For tasks requiring report of two targets in an RSVP sequence, the dynamics of the model's function fall into one of three regimes depending on the elapsed time between T1 and T2, measured in 100-ms "lags": sparing (Lag 1), blinking (Lags 2–4), and postblink (Lags 5–8). Figure 10 illustrates the dynamics of the network at Lags 5, 3, and 1 for trials at particular target strengths.

*Postblink.* Presentation of the T2 at Lags 5–8 is sufficiently late that T1 encoding is complete. Therefore, the blaster is no

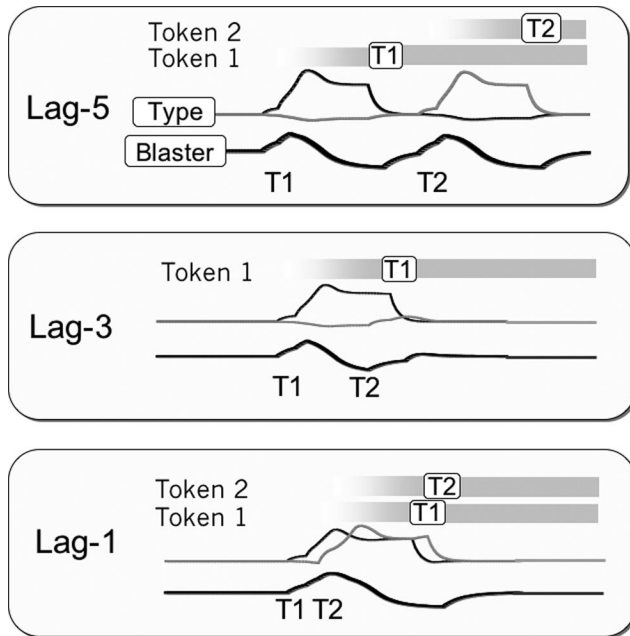


Figure 10. Schematic depiction of the episodic simultaneous type, serial token model processing two targets at lags of 1, 3, and 5. Both targets are encoded at Lags 1 and 5, but T2 is missed at Lag 3. T = target.

longer suppressed and can respond rapidly when T2 is presented. In this case, the two targets are bound sequentially and are thus free of mutual interference as well as the possibility of order confusion.

**Blink.** At Lags 2–4, the T2 arrives while T1 encoding is ongoing. Top-down suppression of the blaster makes it difficult for T2 to trigger attention, and thus the T2 type node is only weakly activated. On a minority of trials (not shown in Figure 10), the T2 is strong enough that it breaks through the blink.

**Sparing.** T2s that arrive 100 ms after T1 (i.e., Lag 1) are able to benefit from the attention deployed to the T1. An attended T2 sustains the activation of the blaster, despite the top-down suppression, and strongly activates its type node. T1 and T2 are bound in parallel, with order determined by their relative strength. In this trial, the targets are bound in the correct order.

By iterating simulations over many different values of T1 and T2 strength, the model simulates the attentional blink. Figure 11 displays the output of the model alongside matching human data for the basic blink condition, as well as the different aspects of performance described below. The data are from Chun and Potter (1995, Experiments 1 and 3) and Giesbrecht and Di Lollo (1998, Experiment 1).

#### Posttarget Blanks

The attentional blink is sensitive to blanks placed after either T1 or T2; either manipulation will attenuate it. Modeling the blink-attenuating effect of T1 + 1 blanks is a particularly challenging aspect of these data, because as the T1 becomes more salient, the T2 is easier to report (Bowman, Wyble, Chennu, & Craston, 2008).

The eSTST model, like the STST account (Bowman & Wyble, 2007), demonstrates a reduced blink when blanks are inserted into the stream after T1 or T2. Such blanks reduce backward masking of the target. For a T2, unmasking increases the length of the T2 trace in iconic memory (e.g., at the input layer), giving the T2

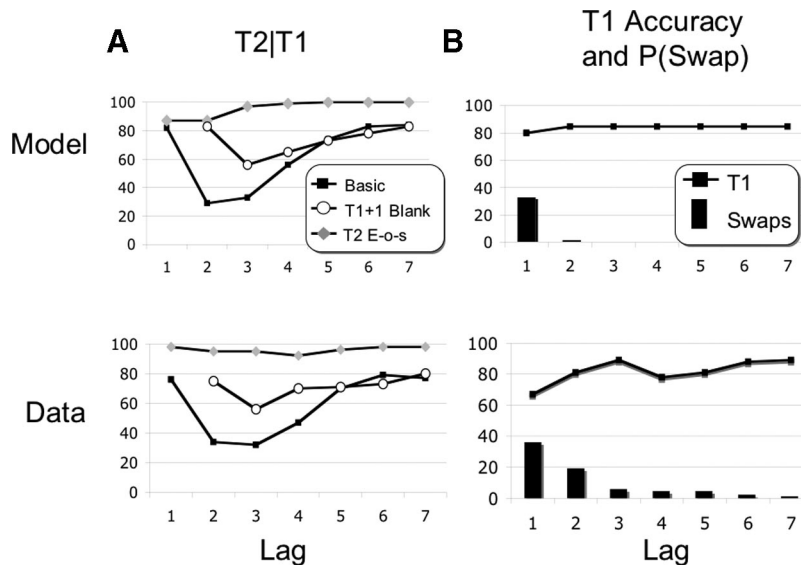


Figure 11. Simulation results alongside empirical counterparts from subjects. Shown are accuracy of Target 2 (T2) conditional on Target 1 (T1) and accuracy of T1 and the probability of reversing temporal order, or P(Swap). (A) The model demonstrates a basic blink that is attenuated by blanks at T1 + 1 or by placing T2 at the end of the stream. (B) The model also demonstrates a reduction in T1 performance that is exclusive to Lag 1 as well as a large increase in swap errors. All human data are taken from Chun and Potter (1995) except for the T2 end-of-stream data, which are from Giesbrecht and Di Lollo (1998).



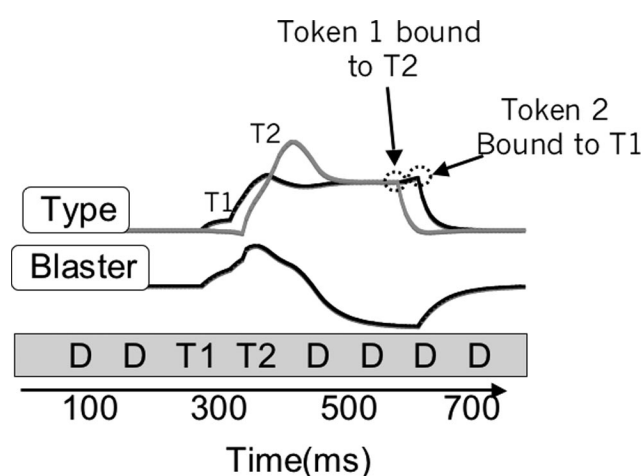
more opportunity to outlive the blink and be encoded. A T1 + 1 blank increases the duration of the T1 trace in the input layer, thereby increasing the excitation of the T1 type node. With more strength, the encoding process is more rapid. Thus, on a T1 + 1 blank trial, the blink is so brief that a T2 has a better chance of outliving the blink and being encoded. However, our model argues that a muted blink should still be present in these cases, an issue we return to in the General Discussion.

### *The Costs of Lag 1 Sparing*

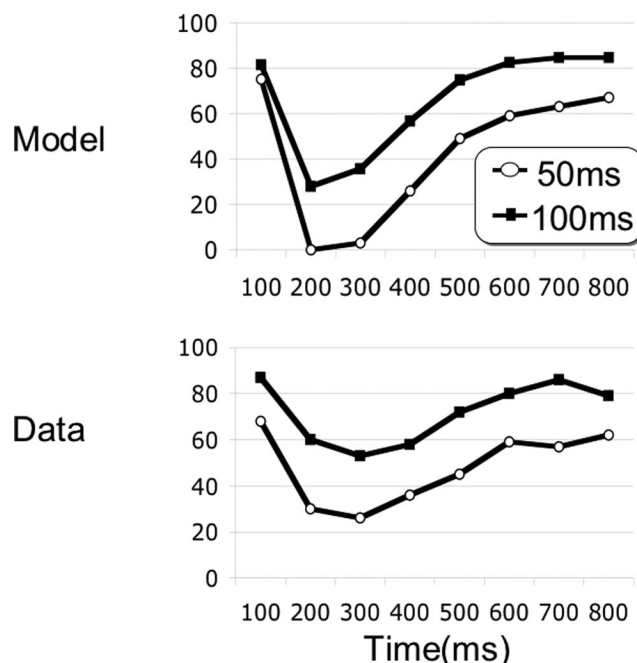
In eSTST, T2 can be spared by binding T1 and T2 in parallel, but this form of encoding has detrimental effects, two of which are revealed when T2 is presented one lag after T1. In this case, T1 accuracy is impaired because of competition with T2. Also, the order of the targets is often encoded incorrectly, because items being processed in parallel are in a race to complete the available token. When T2 occurs at Lag 1, T2 begins the race 100 ms after the T1, but if T2 is exceptionally strong (i.e., because of the inherent variation in target input strength), it may beat T1 in the race and be bound to Token 1, leaving the T1 to be bound to Token 2. Note that this is a significant departure from the STST model (Bowman & Wyble, 2007), in which sparing was the result of binding T1 and T2 to the same token. In eSTST, only one stimulus can ever be bound to one token. Figure 12 demonstrates how a strong T2 can beat a weak T1 in the race to complete binding to Token 1, forcing the T1 into Token 2. The result from this trial would be that both T1 and T2 would be reported but in the wrong order (i.e., a swap).

### *Sparing and Blinking Are Temporally Delineated*

In Bowman and Wyble (2007), experimental work demonstrates that if the presentation rate is doubled to 20 items per second (50-ms SOA), sparing is obtained at Lag 2. A similar point is observed in the data of Potter, Staub, and O'Connor (2002, Ex-



**Figure 12.** For Target 1 (T1) and Target 2 (T2) presented at Lag 1, the encoding system can make a temporal order error, which occurs in this example. T2 input is sufficiently stronger than T1 that the T2 type node wins the race for Token 1 and forces T1 to be encoded to Token 2. D = distractor.



**Figure 13.** Model simulation and human data for 94-ms and 54-ms stimulus onset asynchronous presentation rates, simulating the data published in Bowman and Wyble (2007). For the 54-ms presentation rate, lags were 2, 4, 6, 8, 10, 12, 14, 16, producing target onset asynchronies similar to Lags 1–8 for 94-ms stimulus onset asynchrony (SOA). Critically, sparing is obtained for the Lag 2 position (108 ms) in the 54-ms SOA data, and the blink has the same time course. The simulation used SOAs of 50 and 100 ms in the two conditions.

periment 1). This finding suggests that there is a temporal window of sparing following the first target.

These data also suggest that the blink is a function of temporal lag. When a T2 is presented 200 ms after the T1, it is most vulnerable to being blinked, whether it is the fourth item at 50-ms SOA or the second item at 100-ms SOA. The eSTST model demonstrates the same pattern, as shown in Figure 13.

### *Spreading the Sparing*

During RSVP, with input of the form DTTDD (T1 and T2 targets separated by a distractor at an SOA of 100 ms and embedded in a sequence of distractors), report of the second target will be impaired. This is the attentional blink. However, when the sequence presented is DTTTD (T1, T2, and T3 presented in succession at 100-ms SOA), the final target is more often reported—a finding referred to as spreading the sparing (Olivers et al., 2007).

The eSTST model suggests that spreading the sparing is the result of a sustained deployment of attention in response to a series of targets. Each target boosts the activation of the blaster, which allows the following target to be seen. This allows a sequence of two, three, or four consecutive targets to sustain the activation of the blaster, effectively holding the attentional gate open (see Figure 14). The model simulates the results of Olivers et al. (2007, Experiment 1), as shown in Figure 15.

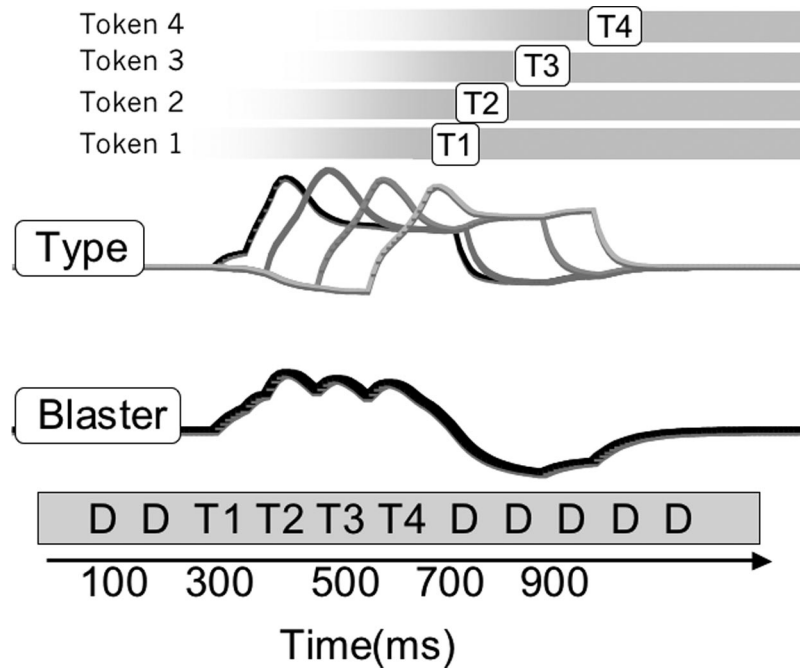


Figure 14. Simulated spreading the sparing for four targets presented in sequence. The blaster stays active despite top-down inhibition, being sustained by continued target input. T = target; D = distractor.

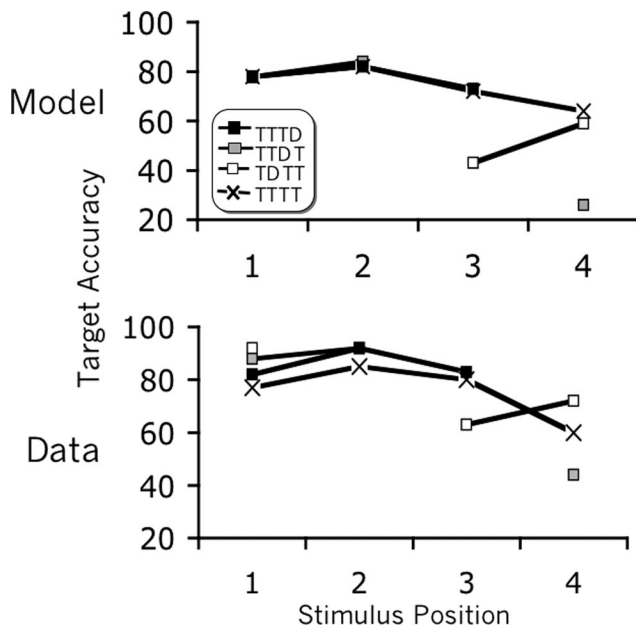


Figure 15. Simulated results and human data from Experiment 1 of Olivers, van der Stigchel, and Hulleman (2007) for the main experimental conditions with three or four targets. These results simulate spreading the sparing (TTTT), the onset of the blink after a distractor (TTDT), and cuing produced by two targets during the blink (TDDT). Data from "Spreading the Sparing: Against a Limited-Capacity Account of the Attentional Blink," by C. N. Olivers, S. van der Stigchel, and J. Hulleman, 2007, *Psychological Research*, 71, p. 130. Copyright 2007 by Springer.

### Cuing

The interaction between top-down suppression and bottom-up input reproduces another critical feature of the dynamics of rapid visual encoding: cuing. Nieuwenstein et al. (2005; see also Nieuwenstein, 2006) demonstrated that a target presented during the blink can be seen more readily if it is preceded by another item containing a target specifying feature (e.g., color). What these results suggest is that suppression of the blaster during the blink is not absolute. A target (or a stimulus resembling a target) can excite attention enough that a following target can benefit from the cuing effect. A similar finding arises in Olivers et al. (2007) and Kawahara et al. (2006), who showed that the string TDDT results in impaired accuracy for the second target but improved accuracy for the third target (i.e., compared with a target presented at the same relative time in the configuration TDDT).

Figure 15 illustrates how the model reproduces the data from conditions TDDT and TTD T of Olivers et al. (2007). In the case of TDDT, the second target boosts the activation of the blaster, aiding the following target in triggering attention more rapidly and improving its accuracy, compared with a target preceded by a distractor.

### Whole Report Versus Sparing

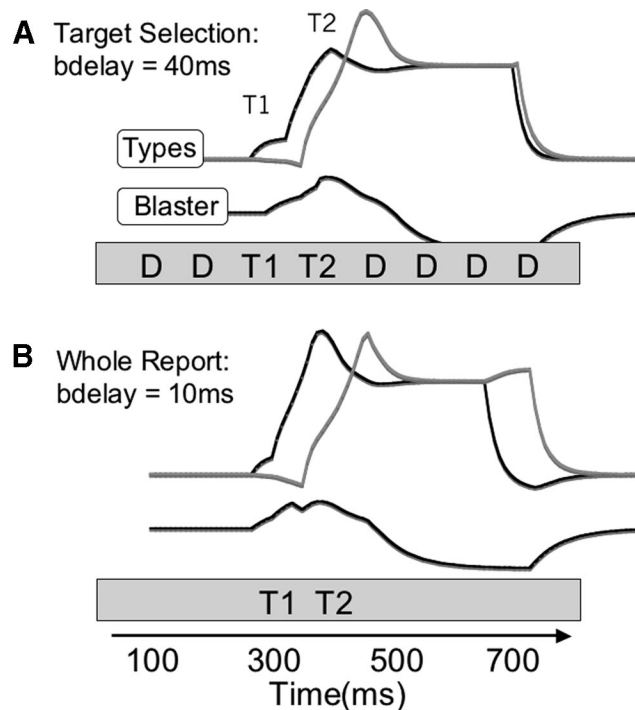
Nieuwenstein and Potter (2006) demonstrated that subjects fail to exhibit an attentional blink during whole report, a paradigm requiring subjects to report a string of consecutive items. Whole report is similar to the case of spreading the sparing in that a string of consecutive targets is to be encoded. Neither paradigm produces an attentional blink, suggesting that a similar encoding process occurs whether the targets have to be selected from distractors or are presented in isolation.

There is a subtle but important difference between the relative strength of the first two targets between whole report and target strings, as illustrated in Figure 16. When targets need to be identified among distractors, there is a delay in the deployment of attention that gives the second target an advantage over the first. When no target identification has to be made, attention is deployed more rapidly, giving the first target an advantage over the second.

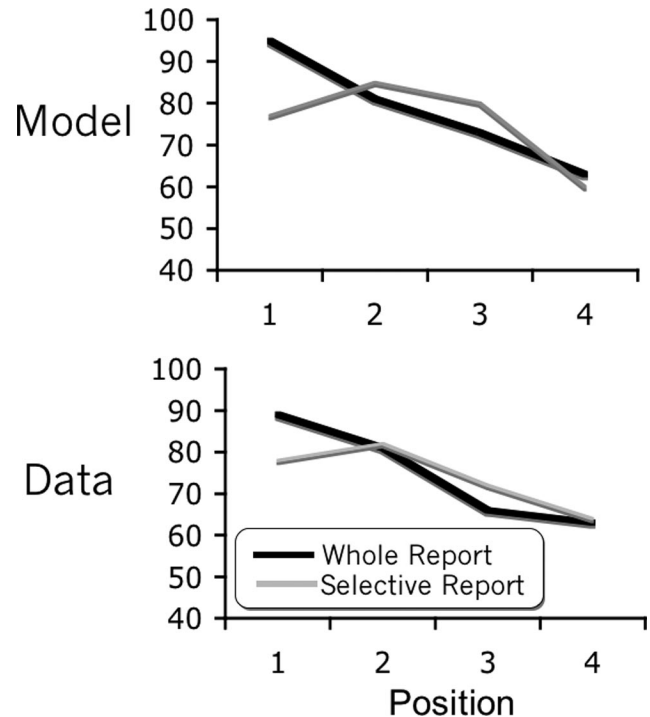
Figure 17 shows a replication of the accuracy data for the first four targets in the whole report condition of Experiment 1 in Nieuwenstein and Potter (2006; SOA of 107 ms) and the four target conditions of Experiment 1 in Olivers et al. (2007; SOA of 100 ms). For items presented in a whole report paradigm, the first target is better perceived than the second. For a string of targets presented in a stream of distractors, the second target is better perceived than the first. Potter, Staub, and O'Connor (2002) also described the second target advantage for targets in a distractor stream at short SOAs. The model reproduces this same difference. Thus, eSTST suggests that the second target advantage in selective report RSVP paradigms can be explained as a processing delay in the deployment of attention.

#### Behavioral Predictions: Identifying the Cost of Sparing

Having demonstrated the versatility of the eSTST model in reproducing a spectrum of data from different experiments with a single set of parameters, we now turn to the critical question: Why is the visual system designed to exhibit an attentional blink if it is capable of sparing a sequence of targets? Some of the aforementioned data suggest that sparing comes with a cost. For example, in



**Figure 16.** The difference between selective report and whole report is simulated in the model by changing the delay between the triggering of the blaster and the onset of the attentional effect from 40 ms to 10 ms. The result is a relative shift from a second-target advantage to a first-target advantage. T = target; D = distractor.



**Figure 17.** Simulated results and human data (from Nieuwenstein & Potter, 2006, and Olivers et al., 2007) for selective report and whole report. The critical difference between the two is the relative advantage of the first and second targets. Data from “Temporal Limits of Selection and Memory Encoding: A Comparison of Whole Versus Partial Report in Rapid Serial Visual Presentation,” by M. R. Nieuwenstein and M. C. Potter, 2006, *Psychological Science*, 17, p. 473. Copyright 2006 by Blackwell. “Spreading the Sparing: Against a Limited-Capacity Account of the Attentional Blink,” by C. N. Olivers, S. van der Stigchel, and J. Hulleman, 2007, *Psychological Research*, 71, p. 130. Copyright 2007 by Springer.

the classic letter–digit attentional blink paradigm, Lag 1 sparing of T2 produces a reduction in T1 report, as well as temporal order errors when both targets are reported. The eSTST model suggests that we can find more evidence of the cost of sparing by looking at repetition blindness, order errors within strings of three or four targets, and an increase in conjunction errors between parts of complex items.

#### Prediction 1: Repetition Blindness Gets Worse During Sparing

Repetition blindness is a well-known phenomenon in visual working memory paradigms. When observers are asked to encode two instances of the same item within a very short period (often less than 500 ms), often only one of the two instances will be perceived. Generally it is thought that repetition blindness involves a loss of the second item, although it is possible to demonstrate a loss of the first instance (Neill, Neely, Hutchison, Kahan, & VerWys, 2002). Previous work has suggested that repetition blindness is attenuated if the second instance is made episodically distinct from the first (Chun, 1997b) by changing its color. The eSTST model suggests that we can also affect the episodic rela-

tionship of the two instances with the presence or absence of targets between the repeated items.

The full spectrum of theoretical and empirical work related to repetition blindness is beyond the scope of this article, but the eSTST model simulates the phenomenon. Within our model, if a second instance of a type is presented while the system is still encoding the first instance, the second instance is incapable of forming a separate tokenized representation. Tokenization failure as a cause of repetition blindness has been described previously (Anderson & Neill, 2002; Kanwisher, 1987).

In our model, if the encoding stage is loaded with multiple targets in parallel (i.e., spreading the sparing or whole report), interference between three or four simultaneously active types prolongs the encoding of those targets (see Figure 14 for an example of encoding four targets) and thus extends the temporal window of repetition blindness. Specifically, if the sequence  $T_i T_j T_k T_i$  is shown to a subject, the second instance of item  $T_i$  will be strongly impaired, compared with the fourth item in the sequence  $T_i T_j T_k T_m$ . In contrast, the sequence  $T_i D_j D_k T_i$  allows more rapid encoding of the first instance of  $T_i$  because of the lack of competition from simultaneous targets, thus freeing up the  $i$  type node to process the repetition arriving 300 ms later. As we show below, the model is almost completely blind to repetitions in the TTTT case but not in the TDDT case.

It is notable that whole report (similar to the TTTT condition simulated here) is generally used in repetition blindness experiments. Park and Kanwisher (1994) explored the role of nontargets between repeated items and found an attenuation of repetition blindness just as predicted here. However, in their experiment, the two instances of the repeated letter were in different cases. To properly evaluate the model's prediction that repetition blindness can be nearly complete for same-case repetitions, we tested the ability of subjects to encode a repetition during RSVP of all uppercase stimuli.

### Method

**Participants.** The 15 participants were volunteers from the Massachusetts Institute of Technology community of age 18–35 who were paid to participate in the experiment, which took approximately 30 min. All reported corrected or normal vision.

**Apparatus and stimuli.** The experiment was programmed through MATLAB 5.2.1 and the Psychological Toolbox extension (Brainard, 1997) and was run on a Power Macintosh G3. The Apple 17-in. (43.18-cm) monitor was set to a  $1024 \times 768$  resolution with a 75-Hz refresh rate. An RSVP stream was presented centrally at the location of a fixation cross. SOA between items was 93 ms with no interstimulus interval.

Black digits in 70-point Arial were used as distractors. The letters *I, M, O, Q, S, T, W, X, Y,* and *Z*, as well as digits 1 and 0, were excluded. Stimuli were approximately  $1.3^\circ \times 2.1^\circ$  in angle at a viewing distance of 50 cm.

### Procedure

Trial types occurred in a  $2 \times 3$  design that defined what sequence of target items (letters) appeared amid the long sequence of distractors (digits). The first factor defined whether the middle

two positions of the four critical items were targets or distractors. The second factor defined whether the stimulus in the final position was a new target, a repetition of the first target, or a distractor to create a catch trial. Catch trials were included to avoid giving subjects the expectation of either two or four targets per trial. Thus, the six conditions specified the following sequences of four items in equal proportion: TDDT, TDDD, TDDR, TTTT, TTTD, TTTR, in which *T* represents a random target chosen without repetition, *D* represents a random distractor chosen without repetition, and *R* represents a repetition of the first target. These target sequences were positioned randomly within a stream of randomly chosen distractors, with the first target's position randomly chosen from the range of 18 to 33, and the last item was followed by at least five distractors with a total RSVP stream length of at least 30 items.

Instructions presented at the beginning of a trial told subjects to report all of the letters they could. Participants were warned that there might be repetitions and to report a letter twice if it was seen twice.

After each trial, participants were asked to "enter all of the letters you saw, including repetitions." Subjects were allowed to correct their input string with backspace while entering it, and were not given feedback. Trials were considered correct if subjects reported the correct identity, without regard to correct order.

### Results and Discussion

Results of both simulation and experimental data are presented in Figure 18, showing conditional accuracy for the final target presented in the four critical experimental conditions: blinking

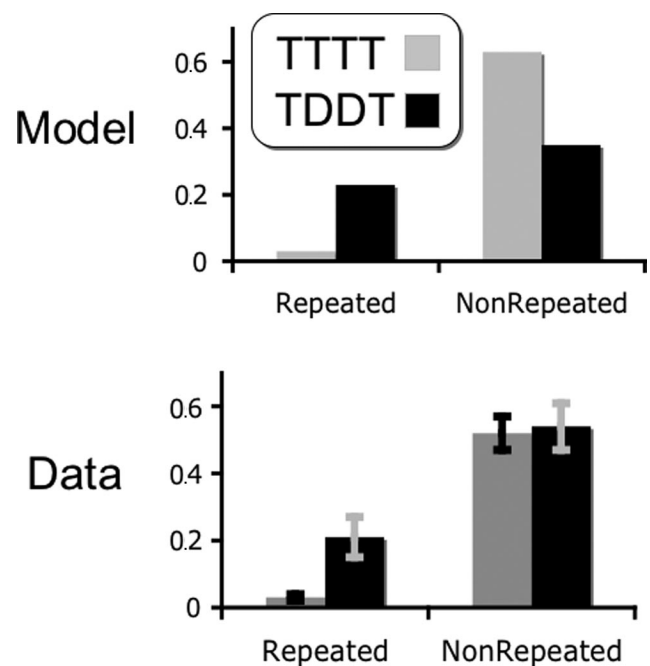


Figure 18. Simulated results and human data for a repetition blindness experiment. Shown are the conditional probabilities of reporting the final target of the sequence given correct report of the first target. Both the model and human subjects were almost completely blind to repetitions occurring in the TTTT case. Error bars depict measures of standard error.



unrepeated (TDDT), blinking repeated (TDDR), sparing unrepeated (TTTT), and sparing repeated (TTTR). Accuracy values in the unrepeated conditions indicate the probability of reporting the final target given the report of the first target. In the repeated conditions, accuracy indicates the probability of reporting two instances of the repeated item, as a percentage of the number of trials in which at least one instance of the repeated item was reported. Neither measure considers report order. In both sparing (TTTT vs. TTTR), paired  $t = 9.9(14)$ ,  $p < .001$ ,  $d = 3.5$ , and blinking (TDDT vs. TDDR), paired  $t = 4.48(14)$ ,  $p < .001$ ,  $d = 1.38$ , cases, significant repetition blindness was observed.

Critically, the model predicts that encoding a repetition in the sparing condition is nearly impossible, whereas repetitions are successfully encoded for some of the blinking trials. The data show a very similar pattern, with lower ability to report the repeated item in the sparing than in the blinking trials, paired  $t = 3.43(14)$ ,  $p < .004$ ,  $d = 1.13$ .

### Prediction 2: Order Report for Sparing Multiple Targets

Attentional blink data from Chun and Potter (1995) demonstrated that sparing of a single target is accompanied by a marked reduction in reporting the correct order of the two targets. Our model predicts that sparing of more targets is accompanied by even greater loss of temporal order accuracy.

Report order was examined for the set of trials in which the model successfully encoded four targets in simulated whole report as described previously (i.e., the blaster delay is set at 10 ms and SOA at 110 ms to simulate the 107-ms SOA). These data were plotted as the frequency of reporting a given item in each of four possible report positions in Figure 19. The encoded order is the result of variation in target strength from trial to trial. If a T2 is particularly weak, the T3 may outpace it in the race to bind to Token 2, forcing T2 into Token 3 or possibly even Token 4. All four items are most often reported at their correct positions, but

order accuracy is especially low for targets in the middle two positions, producing a pronounced U shape to the accuracy curve.

To test this prediction, we analyzed data from Nieuwenstein and Potter (2006) for report order, for all trials in which subjects reported at least the first four of the six items. With this criterion we selected 321 trials from the 16 subjects. Reports sometimes contained more than four items. For clarity, reports of any of the first four items in Positions 5 and 6 were collapsed together with Position 4.

The whole report data above are consistent with the model (see Figure 19), particularly with respect to the U shape, favoring correct order report of the first and last target items. However, in this experiment, subjects were reporting items from a six-item sequence, which may have affected the order accuracy of the last item, particularly after report Positions 4, 5, and 6 were collapsed into Position 4.

To address this issue, we analyzed and compared the data from the repetition blindness experiment, which had three and four target trials (i.e., the TTTD and TTTT conditions), with the model's prediction for the same conditions. In these simulations of four targets in a target selection paradigm, the blaster delay was set to 40 ms and the SOA to 90 ms, and order accuracy was examined for conditions of four successfully retrieved targets.

The resultant simulated order data from this selective report condition are shown in the right half of Figure 19. Note that the predicted pattern is similar in character to the whole report data; the same U-shaped trend is found with T1 and T4 most often in their correct positions and T2 and T3 poorly ordered. The change in the blaster delay to 40 ms produces a second-target advantage, which also increases the probability that T2 is reported as the first item. Thus, order report is worse for the first target than with the whole report data.

The human data provide a good qualitative match to the pattern observed in simulated order report, showing the same characteristic U shape. Order accuracy is worse than in whole report,

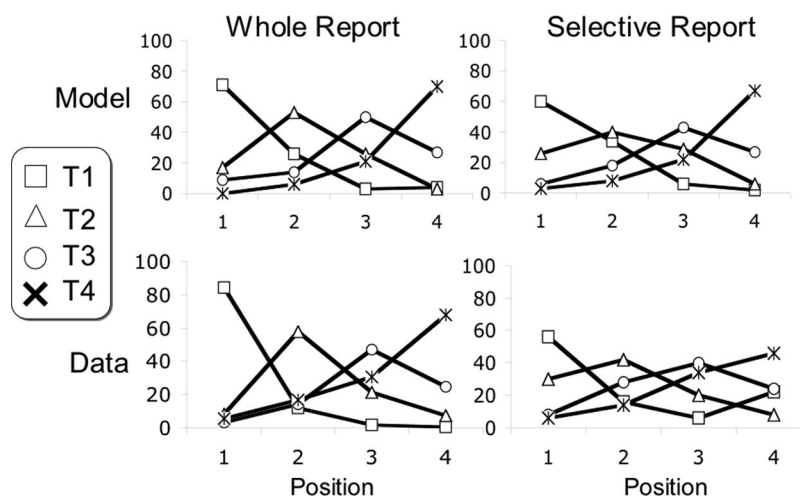


Figure 19. Simulated and actual temporal order information for four reported targets. Whole report data are from a reanalysis of the data of Nieuwenstein and Potter (2006), whereas selective report data are from the repetition blindness experiment reported in the current study. In each graph are shown four lines, illustrating the frequency of reporting each target in each of the four possible positions.

particularly for the first target. The four target data are derived from 50 trials of a possible 600 trials in which the 15 subjects reported all four of the targets.

We also examined order accuracy for the trials in which three targets were presented and reported by subjects. In this condition, again both the model and the human data show a U shape. T1, T2, and T3 are reported in the correct position 61%, 44%, and 65% of the time in simulation and 58%, 43%, and 56% of the time in the human data. The order data are derived from 196 trials in which subjects reported all three targets correctly.

### Prediction 3: Temporal Mispairings During Sparing

A final qualitative prediction proposes that during sparing, encoding is prone to making temporal errors between components of multifeature objects, similar to the notion of illusory conjunctions (Treisman & Schmidt, 1982). There is already evidence that temporal binding errors interact with the blink (Chun, 1997a; Popple & Levi, 2007) and that the blink produces a delay in temporal binding (Nieuwenstein et al., 2005; Vul, Nieuwenstein, & Kanwisher, 2008). Here we suggest that during sparing, a different pattern of temporal binding error emerges. We propose that the blink helps to reduce the occurrence of these temporal misbindings but that during sparing, migration of individual elements between T1 and T2 occur frequently.

We reanalyzed a set of data originally presented in Bowman and Wyble (2007) with the aim of testing the hypothesis that temporal migrations between individual elements of complex targets co-occurred with Lag 1 sparing. This experiment used an RSVP stream of digit distractors containing two letter pairs occurring at 110-ms intervals (see Figure 20A). In this experiment, subjects were prompted to report the two letter pairs they saw. They were not forced to guess and were given two prompts, one for the T1 pair and the other for the T2 pair. This paradigm allowed us to examine the frequency of mispairings of letters as the temporal interval between them was varied from Lag 1 to Lag 8.

In the new analysis, T2 accuracy was scored as the average probability of reporting either letter (i.e., left or right) of the target pair, revealing a classic attentional blink, including prominent Lag 1 sparing (see Figure 20B). To assess the chance of mispairing parts of T1 and T2, we considered the set of trials for which subjects encoded at least two of the four presented letters. Each such trial was scored as a mispairing if two letters from one letter pair were reported as coming from separate pairs, if two letters from different pairs were reported together as a single pair, or if both pairs were reported but with their halves miscombined. As can be seen in Figure 20B, accurate pairing of two or more letters at Lag 1 was not appreciably different from chance (i.e., 50%) but fell abruptly at Lag 2 and remained at a nearly constant baseline level for the remaining lags. An analysis of variance over the percentage of mispairings with lag as the single factor was significant,  $F(7, 70) = 33.85$ ,  $p < .0001$ ,  $\eta_p^2 = .77$ . When Lag 1 was excluded from the analysis, an analysis of variance showed no main effect of lag,  $F(6, 60) = 2.11$ ,  $p > .06$ ,  $\eta_p^2 = .173$ , suggesting that there was no difference between the number of mispairings at lags greater than 1.

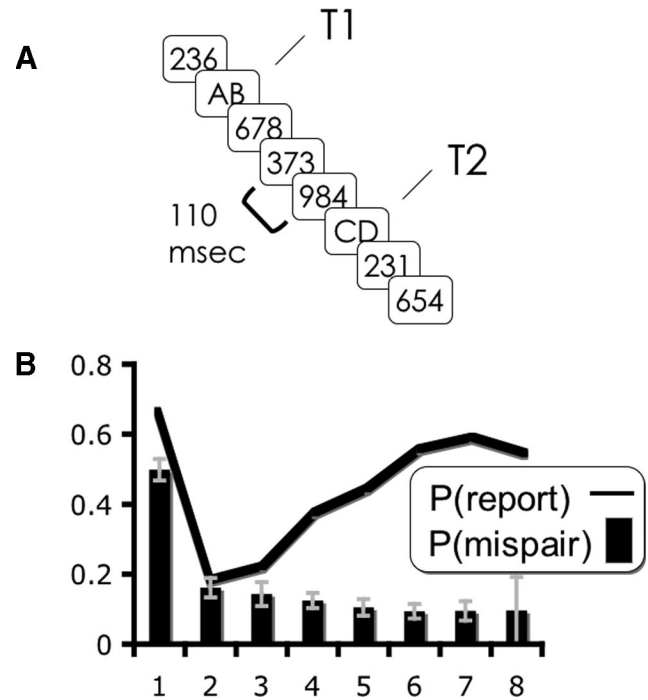


Figure 20. (A) The paradigm used in the experiment reported in Bowman and Wyble (2007). (B) Accuracy at Lags 1-8. Bars indicate the percentage of temporal mispairings at different lags. Error bars depict measures of standard error. The line indicates probability of T2 report at different lags. T = target.

### Neurophysiological Correlates of Tokenized Target Encoding

A particular strength of a temporally explicit model such as eSTST is that the timing of simulated processes can be directly compared with their putative analogs in human subjects through magnetoencephalograph and electroencephalograph recordings. Furthermore, the simulated neuronal dynamics provide insight for the interpretation of single-cell recordings in monkeys performing working memory tasks.

### Electrophysiological Correlates of the Time Course of Encoding

In human electroencephalograph recordings, the P3 component is thought to reflect the deployment of processing resources responsible for encoding the item into working memory (Kranzloch, Debener, & Engel, 2003; Martens, Elmallah, London, & Johnson, 2006; Vogel, Luck, & Shapiro, 1998) and can last for several hundred milliseconds after a target is presented in RSVP. We suggest that this prolonged period of posttarget processing reflects the activation of binding pool gate nodes and type nodes within both STST (Bowman & Wyble, 2007) and eSTST models (but see Nieuwenhuis, Aston-Jones, & Cohen, 2005, for an alternative account). Accordingly, it is possible to generate "virtual" event-related potential components from the activation dynamics of these models to test them against recorded event-related potential components, as shown in Craston, Wyble, Chennu, and Bow-

man (in press). Virtual P3s generated from eSTST, particularly their timing and duration, are similar to those produced by STST, as both models simulate the attentional blink as a reflection of working memory encoding. The similarity between these electrophysiological data and the activation dynamics of the model provide corroborative support for our theoretical positions that (a) registering a target as a reportable percept in working memory takes several hundred milliseconds beyond the stimulus presence and (b) the attentional blink reflects this process (see also McArthur, Budd, & Michie, 1999).

### *Predicted Binding Mechanisms in Prefrontal Cortex*

The STST and eSTST models predict putative activation profiles of single neurons in brain areas involved with encoding the temporal order of multiple stimuli. Such predictions are speculative but nonetheless provide theoretical inroads into large data sets produced by neurophysiological experiments that record from hundreds of neurons.

The substrate of working memory storage within the model, corresponding to tokens and the binding pool, may reside in frontal areas of the brain. These areas are thought to play a role in the memory of temporal order and frequency of multiple stimuli in humans (Milner, Petrides, & Smith, 1985). The importance of frontal areas in temporal ordering tasks has also been demonstrated in monkeys, in which lesions of the middorsal part of lateral prefrontal cortex produce severe and permanent deficits in working memory for the order of three objects, despite preserved ability to remember or recognize single items (Petrides, 1995). A neural substrate for this capacity is suggested in recordings from monkey lateral prefrontal areas, where neurons with sustained delay activity were highly sensitive to the specific orderings of three stimuli (Ninokura, Mushiaki, & Tanji, 2003) and the integration of stimulus and order information (Ninokura, Mushiaki, & Tanji, 2004).

Assuming that these areas of the dorsolateral prefrontal cortex represent the equivalent of token and binding pool activation, we can delineate classes of neural firing patterns that may be found in tasks involving multiple objects that are to be remembered in sequence. These predictions are particularly important for experimental paradigms that allow stimuli to be repeated within a trial, because repetitions make it possible to contrast stimulus selectivity with temporal order representations. The following discussion refers to the simulated activation dynamics of tokens and binding pool nodes as described above and as depicted in Figures 7 and 8.

*Binding pool.* We predict that neurons allocated to representing an item in the binding pool will be most selective for one instance of an object in a sequence but not for further instances. Some such neurons will be primarily active during encoding (gate nodes), and some will be primarily active during maintenance (trace nodes). In this framework, a further class of neurons function as gate shutoff nodes (see Appendix A) to prevent spurious encoding of repetitions. Such neurons would be activated at the end of encoding, firing strongly until the end of a stimulus sequence, but would not persist during the delay. We can also predict that neurons associated with encoding will outnumber those associated with maintenance, as several gate nodes in the binding pool are activated by a target, but only a single trace node sustains activation.

*Tokens.* Neurons corresponding to token representations will be devoid of stimulus specific firing but should respond primarily to the position of a stimulus in the encoding sequence (e.g., first, second, etc.). Some such neurons will be active selectively during encoding (token gate nodes) and others during maintenance (token trace nodes). See Bowman and Wyble (2007) for further discussion of the dynamics of tokenized representations.

*Two-item memory.* Warden and Miller (2007) recorded neurons in frontal areas of monkeys that exhibit changing patterns of selectivity as first one, then a second object is added to working memory. This experiment is ideal for testing our predictions in that the stored sequence contains repetitions and the task requires encoding the temporal order of the two stimuli. The investigators described an example neuron that responds strongly for several hundred milliseconds after the first presentation of its preferred stimulus but is less active during presentation of the second stimulus. This profile is similar to the activation of a binding pool gate neuron; it participates in encoding a first instance of a preferred item but is then suppressed by a trace node, which renders it unavailable during further encoding. The authors also described a regression analysis of firing patterns during the delay period after the second stimulus is encoded and found that although the population of neurons as a whole loses its selectivity for the first stimulus, some neurons remain positively correlated with the first stimulus and others become anticorrelated. Our model suggests that selectivity is not lost; rather, some of the recorded neurons may be trace nodes (the positively correlated neurons) and others gate nodes (the negatively correlated neurons), and the majority of stimulus selective neurons are not activated strongly enough to participate in the sustained working memory representation.

## General Discussion

In the present study, we described the eSTST model of the attentional blink. This model concerns a modification of the STST proposed by Bowman and Wyble (2007). The new model was born out of a need to accommodate recent findings that posed a fundamental challenge to STST, most notably the fact that observers can encode sequences of successive target items without suffering an attentional blink. The key modification of STST that allows eSTST to accommodate this result is the notion that attention allocation is governed by competing inhibitory and excitatory inputs from working memory processing and newly encountered targets, respectively. This makes the model more flexible, as it allows for attention to be sustained or retriggered while a first target is being encoded into working memory.

The model also suggests that this state of affairs comes at a cost: Although sustained attention may allow for accurate report of the identities of several successive target items, the resulting memory representations lack episodic distinctiveness. Observers can thus report the identities of successive target items, but they have difficulty recalling them in the correct order, different features of successive multipart objects tend to be mispaired, and the ability to encode repetitions is impaired.

### *The Episodic Distinctiveness Hypothesis*

One implication of the model is that visual encoding is designed to enhance the episodic structure of information encoded into

working memory: Stimuli that are presented in an uninterrupted sequence are encoded in parallel; stimuli that are interrupted by gaps are segregated into temporally isolated representations. Thus, we argue that the attentional blink is not a malfunction or limitation of attentional control (as is assumed by the interference account of Shapiro, Raymond, & Arnell, 1994; the refractory account of Nieuwenhuis, Gilzenrat et al., 2005; and the temporary-loss-of-control theory described by Di Lollo, Kawahara, Ghorashi, & Enns, 2005). Rather, the blink reflects a cognitive strategy of enforcing the episodic distinction between separately presented targets.

Functionally, this is the result of a temporary inhibition of attention, which attempts to delay new targets from entering the encoding stage if there has been a gap in the target sequence. However, presenting targets without interruption reveals the flexibility of this mechanism in the form of sparing. We propose that when sparing occurs, multiple targets enter the encoding stage at the same time. The system can encode all of them but without ensuring that they are episodically distinct.

Sparing represents a tradeoff between the benefit of encoding multiple items in parallel and the detriment in maintaining their episodic distinctiveness. This cost is manifest in a variety of deficits, including interference between items (i.e., loss of T1 at Lag 1), loss of temporal order, conjunctions between parts of complex items, and increased repetition blindness.

### *The Limited Role of Distractors in Producing the Blink*

A point of serious theoretical contention between competing accounts of the blink is the role of distractors in an RSVP stream. Many theoretical accounts describe a direct role for distractors in causing the blink. In the case of the Di Lollo et al. (2005) TLC account, the T1 + 1 distractor forces a reset of input filters to the distractor category, such that a following T2 fails to be encoded as a target. In interference theory, the T1 + 1 distractor enters working memory with T1 and produces interference. Another theory is described by Raymond et al. (1992), which proposes that an attentional gate is shut and locked in response to the T1 + 1 distractor. A variant of this idea proposes that an inhibitory process is initiated reactively by a distractor that immediately follows a target (Olivers, 2007; Olivers & Meeter, in press; Raymond et al., 1992).

The eSTST model proposes something quite different: The blink is caused entirely by target processing. Mechanistically, the inhibitory connection from the binding pool to the blaster causes the blink during encoding of a target. Distractors are inhibited at the type layer and are incapable of directly affecting the binding process. Their effect on the attentional blink is indirect in that they mask the targets and thus lengthen the duration of encoding T1 and reduce the reportability of T2.

One line of evidence supporting this idea stems from the following studies, which point to the fact that it is primarily the masking properties of distractors that defines their role in the attentional blink. Maki, Bussard, Lopez, and Digby (2003) demonstrated that the pixel density of distractors is more important than their conceptual familiarity to subjects. Their work, as well as the experiments of Olivers et al. (2007), showed that false fonts are similarly effective distractors as familiar characters, such as digits. For word targets, Maki, Couture, Frigen, and Lien (1997) found

that word and nonword distractors produce similar blink effects. Along similar lines, McAuliffe and Knowlton (2000) demonstrated that manipulating the conceptual difference between T1 (a letter) and its mask (*V* vs. inverted *V*) had no effect on the blink magnitude. Grandison, Ghiradelli, and Egeth (1997) also published a series of studies that replaced the T1 + 1 item with simple stimuli, including a white square, a white screen flash, and a metacontrast box, and found blinks in each case.

A more direct prediction of the idea that target processing causes the blink is that the effect should be observable in the absence of post-T1 distractors. Experiments by Visser (2007) and Ouimet and Jolicoeur (2007) have found exactly this result. In some of the reported experiments, the interval between T1 and T2 is a blank display, and yet prominent blinks are reported for difficult T1 tasks. Nieuwenstein, Potter, and Theeuwes (in press) demonstrated that even for relatively easy T1 tasks (e.g., an unmasked letter at 100-ms SOA), a prominent blink can be observed if the T2 task is sufficiently difficult. These findings are difficult to reconcile with the idea that the blink is induced by distractors, as described by Olivers (2007), but they fit well with the theory of competitive regulation of attention as described here.

### *Conclusion*

In the present study, we proposed a computational model of the attentional blink that explains this effect in terms of the interactions between working memory encoding and mechanisms of attention allocation. Central to this account is the notion that working memory encoding of a first-target event suppresses the allocation of attention to new perceptual inputs to prevent these inputs from being integrated with the episodic memory of the first target. To accommodate the fact that observers can encode sequences of successive targets without suffering an attentional blink, the model assumes that this suppressive effect is counteracted by the excitation of attention by newly presented targets. Consequently, the deployment of attention may be prolonged across several successive target items, resulting in accurate report of the target identities. Crucially, however, this ability to attend and encode successive targets occurs at the expense of episodic information; items are often recalled in an incorrect order, the ability to detect repetitions is markedly reduced, and there is an increase in binding errors for multipart objects.

This model suggests that the attentional blink reflects a self-imposed limitation on the encoding of visual information. In particular, it proposes an antagonistic relationship between engagement of working memory encoding and the deployment of attention. We suggest further that there could be a link between the attentional blink and paradigms that measure an impairment in the report of stimuli that are present for considerable periods. For example, inattention blindness is observed when subjects are cognitively engaged; they fail to notice the onset or arrival of novel or otherwise arresting stimuli (Fougnie & Marois, 2007; Simons & Chabris, 1999). In such tasks, engagement of central mechanisms may maintain a sustained suppression of the reflexive deployment of attention by the visual system.

One implication of this idea is that there should be a connection between the attentional blink and cognitive load, although more data are necessary before a computationally explicit account of cognitive load can be described. Specifically, it is necessary to



investigate how the strength of the suppression that causes the blink is affected by cognitive load. Preliminary efforts in this direction (Olivers & Nieuwenhuis, 2005) suggest that this suppression is relaxed by distracting subjects with an additional task, resulting in an attenuated blink effect. Likewise, the attentional blink may be attenuated by engaging motion-processing mechanisms, as suggested by the results of Arend, Johnston, and Shapiro (2006). Further experimental work along these lines is needed to understand the link between the attentional blink and cognitive load effects that produce phenomena such as inattention blindness. Such results will allow models of the blink to be refined and thereby applied to cognitively demanding tasks that people face in more natural settings.

## References

- Allport, D. A. (1968). Phenomenal simultaneity and the perceptual moment hypothesis. *British Journal of Psychology*, 59(4), 395–406.
- Anderson, C. J., & Neill, W. T. (2002). Two Bs or not two Bs? A signal detection theory analysis of repetition blindness in a counting task. *Perception & Psychophysics*, 64(5), 732–740.
- Arend, I., Johnston, S., Shapiro, K. L. (2006). Task-irrelevant visual motion and flicker attenuate the attentional blink. *Psychonomic Bulletin & Review*, 13(4), 600–607.
- Brainard, D. H. (1997). The Psychophysics Toolbox. *Spatial Vision*, 10, 433–436.
- Bowman, H., & Wyble, B. (2005). Modeling the attentional blink. In A. Cangelosi, G. Bugmann, & R. Borisyuk (Eds.), *Modeling language, cognition and action* (pp. 227–238). Singapore: World Scientific.
- Bowman, H., & Wyble, B. (2007). The simultaneous type, serial token model of temporal attention and working memory. *Psychological Review*, 114(1), 38–70.
- Bowman, H., Wyble, B., Chennu, S., & Craston, P. (2008). A reciprocal relationship between bottom-up trace strength and the attentional blink bottleneck: Relating the LC-NE and ST<sup>2</sup> models. *Brain Research*, 1202, 25–42.
- Broadbent, D. E., & Broadbent, M. H. (1987). From detection to identification: Response to multiple targets in rapid serial visual presentation. *Perception & Psychophysics*, 42(2), 105–113.
- Chua, F. K., Goh, J., & Hon, N. (2001). Nature of codes extracted during the attentional blink. *Journal of Experimental Psychology: Human Perception and Performance*, 27(5), 1229–1242.
- Chun, M. M. (1997a). Temporal binding errors are redistributed by the attentional blink. *Perception & Psychophysics*, 59(8), 1191–1199.
- Chun, M. M. (1997b). Types and tokens in visual processing: A double dissociation between the attentional blink and repetition blindness. *Journal of Experimental Psychology: Human Perception and Performance*, 23(3), 738–755.
- Chun, M. M., & Potter, M. C. (1995). A two-stage model for multiple target detection in rapid serial visual presentation. *Journal of Experimental Psychology: Human Perception and Performance*, 21(1), 109–127.
- Craston, P., Wyble, B., Chennu, S., & Bowman, H. (in press). The attentional blink reveals serial working memory encoding: Evidence from virtual and human event-related potentials. *Journal of Cognitive Neuroscience*.
- Deco, G., Rolls, E. T., & Horwitz, B. (2004). “What” and “Where” in visual working memory: A computational neurodynamical perspective for integrating fMRI and single-neuron data. *Journal of Cognitive Neuroscience*, 16(4), 683–701.
- Dehaene, S., Sergent, C., & Changeux, J. (2003). A neuronal network model linking subjective reports and objective physiological data during conscious perception. *Proceedings of the National Academy of Sciences, USA*, 100(14), 8520–8525.
- Di Lollo, V., Kawahara, J., Ghorashi, S., & Enns, J. (2005). The attentional blink: Resource depletion or temporary loss of control? *Psychological Research*, 69(3), 191–200.
- Fougnie, D., & Marois, R. (2007). Executive working memory load induces inattention blindness. *Psychonomic Bulletin & Review*, 14(1), 142–147.
- Giesbrecht, B., & Di Lollo, V. (1998). Beyond the attentional blink: Visual masking by object substitution. *Journal of Experimental Psychology: Human Perception and Performance*, 24(5), 1454–1466.
- Grandison, T. D., Ghirardelli, T. G., & Egeth, H. E. (1997). Beyond similarity: Masking of the target is sufficient to cause the attentional blink. *Perception & Psychophysics*, 59(2), 266–274.
- Hasselmo, M. E., & Stern, C. E. (2006). Mechanisms underlying working memory for novel information. *Trends in Cognitive Science*, 10(11), 487–493.
- Kanwisher, N. G. (1987). Repetition blindness: Type recognition without token individuation. *Cognition*, 27(2), 117–143.
- Kanwisher, N. (1991). Repetition blindness and illusory conjunctions: Errors in binding visual types with visual tokens. *Journal of Experimental Psychology: Human Perception and Performance*, 17(2), 404–421.
- Kawahara, J., Kumada, T., & Di Lollo, V. (2006). The attentional blink is governed by a temporary loss of control. *Psychonomic Bulletin & Review*, 13(5), 886–890.
- Kranczioch, C., Debener, S., & Engel, A. (2003). Event-related potential correlates of the attentional blink phenomenon. *Cognitive Brain Research*, 17(1), 177–187.
- Kranczioch, C., Debener, S., Maye, A., & Engel, A. K. (2007). Temporal dynamics of access to consciousness in the attentional blink. *NeuroImage*, 37, 947–955.
- Maki, W. S., Bussard, G., Lopez, K., & Digby, B. (2003). Sources of interference in the attentional blink: Target-distractor similarity revisited. *Perception & Psychophysics*, 65(2), 188–201.
- Maki, W. S., Couture, T., Frigen, K., & Lien, D. (1997). Sources of the attentional blink during rapid serial visual presentation: Perceptual interference and retrieval competition. *Journal of Experimental Psychology: Human Perception and Performance*, 23(5), 1393–1411.
- Martens, S., Elmallah, K., London, R., & Johnson, A. (2006). Cuing and stimulus probability effects on the P3 and the AB. *Acta Psychologica*, 123(3), 204–218.
- McArthur, G., Budd, T., & Michie, P. (1999). The attentional blink and P300. *NeuroReport*, 17, 3691–3695.
- McAuliffe, S. P., & Knowlton, B. J. (2000). Dissociating the effects of featural and conceptual interference on multiple target processing in rapid serial visual presentation. *Perception & Psychophysics*, 62(1), 187–195.
- Miller, E. K., Erickson, C. A., & Desimone, R. (1996). Neural mechanisms of visual working memory in prefrontal cortex of the macaque. *Journal of Neuroscience*, 16(16), 5154–5167.
- Milner, B., Petrides, M., & Smith, M. (1985). Frontal lobes and the temporal organization of memory. *Human Neurobiology*, 4, 137–142.
- Mozar, M. C. (1989). Types and tokens in visual letter perception. *Journal of Experimental Psychology: Human Perception and Performance*, 15(2), 287–303.
- Muller, H. J., & Rabbitt, P. M. (1989). Reflexive and voluntary orienting of visual attention: Time course of activation and resistance to interruption. *Journal of Experimental Psychology: Human Perception and Performance*, 15(2), 315–330.
- Nakayama, K., & Mackeben, M. (1989). Sustained and transient components of focal visual attention. *Vision Research*, 29(11), 1631–1647.
- Neill, W. T., Neely, J. H., Hutchison, K. A., Kahan, T. A., & VerWys, C. A. (2002). Repetition blindness, forward and backward. *Journal of Experimental Psychology: Human Perception and Performance*, 28(1), 137–149.
- Nieuwenhuis, S., Aston-Jones, G., & Cohen, J. D. (2005). Decision mak-

- ing, the P3, and the locus coeruleus-norepinephrine system. *Psychological Bulletin*, 131(4), 510–532.
- Nieuwenhuis, S., Gilzenrat, M. S., Holmes, B. D., & Cohen, J. D. (2005). The role of the locus coeruleus in mediating the attentional blink: A neurocomputational theory. *Journal of Experimental Psychology: General*, 134(3), 291–307.
- Nieuwenstein, M. R. (2006). Top-down controlled, delayed selection in the attentional blink. *Journal of Experimental Psychology: Human Perception and Performance*, 32(4), 973–985.
- Nieuwenstein, M. R., Chun, M. M., van der Lubbe, R. H., & Hooge, I. T. (2005). Delayed attentional engagement in the attentional blink. *Journal of Experimental Psychology: Human Perception and Performance*, 31(6), 1463–1475.
- Nieuwenstein, M. R., & Potter, M. C. (2006). Temporal limits of selection and memory encoding: A comparison of whole versus partial report in rapid serial visual presentation. *Psychological Science*, 17(6), 471–475.
- Nieuwenstein, M. R., Potter, M. C., & Theeuwes, J. (in press) Unmasking the attention blink. *Journal of Experimental Psychology: Human Perception and Performance*.
- Ninokura, Y., Mushiaki, H., & Tanji, J. (2003). Representation of the temporal order of visual objects in the primate lateral prefrontal cortex. *Journal of Neurophysiology*, 89(5), 2868–2873.
- Ninokura, Y., Mushiaki, H., & Tanji, J. (2004). Integration of temporal order and object information in the monkey lateral prefrontal cortex. *Journal of Neurophysiology*, 91(1), 555–560.
- Olivers, C. N. (2007). The time course of attention: It is better than we thought. *Current Directions in Psychological Science*, 16(1), 11–15.
- Olivers, C. N., & Meeter, M. (in press). A boost and bounce theory of visual attention. *Psychological Review*.
- Olivers, C. N., & Nieuwenhuis, S. (2005). The beneficial effect of concurrent task-irrelevant mental activity on temporal attention. *Psychological Science*, 16(4), 265–269.
- Olivers, C. N., & Nieuwenhuis, S. (2006). The beneficial effects of additional task load, positive affect, and instruction on the attentional blink. *Journal of Experimental Psychology: Human Perception and Performance*, 32(2), 364–379.
- Olivers, C. N., van der Stigchel, S., & Hulleman, J. (2007). Spreading the sparing: Against a limited-capacity account of the attentional blink. *Psychological Research*, 71(2), 126–139.
- O'Reilly, R. C., Busby, R. S., & Soto, R. (2003). Three forms of binding and their neural substrates: Alternatives to temporal synchrony. In A. Cleeremans (Ed.), *The unity of consciousness: Binding, integration, and dissociation* (pp. 168–192). Oxford, England: Oxford University Press.
- Ouimet, C., & Jolicoeur, P. (2007). Beyond Task 1 difficulty: The duration of T1 encoding modulates the attentional blink. *Visual Cognition*, 15(3), 290–304.
- Park, J., & Kanwisher, N. (1994). Determinants of repetition blindness. *Journal of Experimental Psychology: Human Perception and Performance*, 20(3), 500–519.
- Petrides, M. (1995). Impairments on nonspatial self-ordered and externally ordered working memory tasks after lesions of the mid-dorsal part of the lateral frontal cortex in the monkey. *Journal of Neuroscience*, 15, 359–375.
- Popple, A., & Levi, D. (2007). Attentional blinks as errors in temporal binding. *Vision Research*, 47(23), 2973–2981.
- Potter, M. C. (1976). Short-term conceptual memory for pictures. *Journal of Experimental Psychology: Human Learning and Memory*, 2(5), 509–522.
- Potter, M. C., Staub, A., & O'Connor, D. H. (2002). The time course of competition for attention: Attention is initially labile. *Journal of Experimental Psychology: Human Perception and Performance*, 28(5), 1149–1162.
- Raymond, J. E., Shapiro, K. L., & Arnell, K. M. (1992). Temporary suppression of visual processing in an RSVP task: An attentional blink? *Journal of Experimental Psychology: Human Perception and Performance*, 18(3), 849–860.
- Reeves, A., & Sperling, G. (1986). Attention gating in short-term visual memory. *Psychological Review*, 93(2), 180–206.
- Seiffert, A. E., & Di Lollo, V. (1997). Low-level masking in the attentional blink. *Journal of Experimental Psychology: Human Perception and Performance*, 23(4), 1061–1073.
- Shallice, T. (1964). The detection of change and the perceptual moment hypothesis. *British Journal of Statistical Psychology*, 17, 113–135.
- Shapiro, K. L., Raymond, J. E., & Arnell, K. M. (1994). Attention to visual pattern information produces the attentional blink in rapid serial visual presentation. *Journal of Experimental Psychology: Human Perception and Performance*, 20(2), 357–371.
- Shih, S. (2008). The attention cascade model and attention blink. *Cognitive Psychology*, 56(3), 210–236.
- Simons, D. J., & Chabris, C. F. (1999). Gorillas in our midst: Sustained inattention blindness for dynamic events. *Perception*, 28(9), 1059–1074.
- Treisman, A., & Schmidt, H. (1982). Illusory conjunctions in the perception of objects. *Cognitive Psychology*, 14(1), 107–141.
- VanRullen, R., & Koch, C. (2003). Is perception discrete or continuous? *Trends in Cognitive Science*, 7(5), 207–213.
- Visser, T. (2007). Masking T1 difficulty: Processing time and the attentional blink. *Journal of Experimental Psychology: Human Perception and Performance*, 33(2), 285–297.
- Vogel, E. K., Luck, S. J., & Shapiro, K. L. (1998). Electrophysiological evidence for a postperceptual locus of suppression during the attentional blink. *Journal of Experimental Psychology: Human Perception and Performance*, 24(6), 1656–1674.
- Vul, E., Nieuwenstein, M., & Kanwisher, N. (2008). Temporal selection is suppressed, delayed, and diffused during the attentional blink. *Psychological Science*, 19(1), 55–61.
- Warden, M. R., & Miller, E. K. (2007). The representation of multiple objects in prefrontal neuronal delay activity. *Cerebral Cortex*, 17, 141–150.
- Weichselgartner, E., & Sperling, G. (1987). Dynamics of automatic and controlled visual attention. *Science*, 238(4828), 778–780.
- Wyble, B. P., & Bowman, H. (2006). *The binding pool: A distributed model of working memory storage*. Poster session presented at Computational Cognitive Neuroscience 2006, Houston, TX.
- Wyble, B., Bowman, H., & Potter, M. C. (in press). Categorically defined targets trigger spatiotemporal attention. *Journal of Experimental Psychology: Human Perception and Performance*.
- Yeshurun, Y., & Carrasco, M. (1999). Spatial attention improves performance in spatial resolution tasks. *Vision Research*, 39(2), 293–306.
- Yu, A., Giese, M., & Poggio, T. (2002). Biophysiological plausible implementations of the maximum operation. *Neural Computation*, 14(12), 2857–2881.

## Appendix A

## Modeling Methods

## Input

Each accuracy curve is created by running the model repeatedly as target input strengths are iterated over specified ranges. The range of values used for T1 and T2 were [.31, 1.39] in steps of .09. Encoding of T1 and T2 identity and the probability of reporting the wrong order—that is,  $P(\text{swap})$ —are evaluated at each of the eight lags for each pairwise combination of the 13 T1 and T2 values (i.e., 169 trials). In three or four target sequences, targets are iterated over the same range in nine steps of .135, resulting in 3<sup>9</sup> or 4<sup>9</sup> simulated trials in three or four target conditions.

Time steps correspond to 10 ms. Target presentation times are scheduled to occur at appropriate times for each condition to simulate the chosen pattern of targets and distractors depending on the stimulus onset asynchrony (SOA). Input node activation continues for a very brief period after the end of presentation of a target, reflecting rapidly decaying information in early sensory areas. Thus, during input of a target,  $input_{j(t)}$  is held at the corresponding value chosen from the range above for 12 time steps for 100 ms SOA stimuli, 7 steps for 50 ms, and 13 steps for 110 ms, followed by a linear decline to 0.0 in increments of .12 per time step if that item is followed by another item (i.e., it is masked), or .01 during a blank interval. This enhanced decay of targets followed by other items reflects the effect of backward masking.

## Type Activation

Activation of type nodes has the following dynamics.

$$\begin{aligned} type_{i(t)} = & (type_{i(t-1)} \times decay) + \left( input_{i(t)} \right. \\ & \left. \times (1 + typeamp \times \{blaster_{(t-bdelay)}\}_{bthresh}) \right) \\ & - inhib_{(t)} + gatefeedback_{i(t)} \\ \{x\}_a = & \begin{cases} 1.0 & \text{if } x \geq a \\ 0.0 & \text{if } x < a \end{cases} \quad (A1) \end{aligned}$$

In this activation equation,  $type_{i(t)}$  is the activation of type  $i$  at time  $t$ ,  $input_{i(t)}$  is the input to that type,  $decay$  is the decay rate (.7). At each time step, the input to a type is amplified if the blaster was above threshold ( $bthresh = 1.7$ )  $bdelay$  time steps prior to time  $t$ . The amplification has value  $typeamp$ , set at 2.5. The parameter  $bdelay$  is 4 for partial report (a 40-ms delay) and 1 for whole report simulation. The term  $inhib_{(t)}$  is the weak interference between coactive targets and is computed as the bounded sum of type activation in Equation A2.

$$inhib_{(t)} = \sum_{j=1:4} [type_{j(t)}]_0^\infty \times irate$$

$$\begin{aligned} [x]_a^b = & \begin{cases} b, & \text{if } x \geq b \\ x, & \text{if } x \geq a \text{ \& } x < b \\ a, & \text{if } x < a \end{cases} \quad (A2) \end{aligned}$$

The term  $irate$  is a constant, set at .045. The term  $gatefeedback_{i(t)}$  is the recurrent excitation from gates  $j = 1:4$  in the binding pool to type  $i$ , which can sustain that type during binding.

$$gatefeedback_{i(t)} = \left[ MAX(gate_{ij(t)}) \right]_0^\infty \times feedbackrate \quad (A3)$$

The parameter  $feedbackrate$  is set at .42.  $MAX$  represents a function that takes the maximum value over the gate nodes (see Yu, Giese, & Poggio, 2002, for discussion of the utility and biological plausibility of  $MAX$  functions in neural networks).

## The Binding Pool

The binding pool is an arrangement of nodes that allows the model to store a link between a type and a token by holding an attractor state in a self-excitatory node. The pool is populated by binding units, one per combination of type  $i = [1, 4]$  and token  $j = [1, 4]$ . Each binding unit consists of one gate and one trace node. Gate nodes are excited by type nodes and receive an ordered pattern of bias so that binding units for Token 1 are bound more rapidly than units for Token 2 and so on.

$$\begin{aligned} gate_{ij(t)} = & (gate_{ij(t-1)} \times gdecay) + \left( [type_{i(t)} - typethresh]_0^\infty \right. \\ & \left. \times typeweight + binderbias_j \right) \\ & - \left( [gateshutoff_{i(t)} - gsthresh]_0^1 \right. \\ & \left. + \sum_{i=1:4} [trace_{ij(t)} - tracethresh]_0^1 \right) \times gateinhib \quad (A4) \end{aligned}$$

Parameter  $typeweight$  is set to 0.25,  $typethresh$  to 2.0,  $gdecay$  to 0.93, and  $binderbias_j$  to  $[-.005, -.01, -.015, -.02]$  for token  $j = [1, 2, 3, 4]$ . Variable  $gateshutoff_{i(t)}$  represents the activation of a node, defined below in Equation A6. When above threshold  $gsthresh$  (value = 1.2), this node temporarily inactivates the gates for type  $i$  after it has been bound and keeps them inactive until type  $i$  is inactive. This mechanism prevents the system from encoding spurious repetitions of a single, uninterrupted presentation of a stimulus. The final term inhibits all gate nodes for token  $j$  once it has been bound (i.e., a trace node crosses threshold  $tracethresh$  of value 10.0) to prevent that token from binding a second time.

(Appendixes continue)

Parameter *gateinhib* is set at any arbitrarily large number to ensure that *gate<sub>ij(t)</sub>* is rendered inactive by any suprathreshold activity from *gateshutoff* or trace nodes that inhibit it.

Trace nodes accumulate input from gate nodes without decay.

$$\begin{aligned} trace_{ij(t)} = & [trace_{ij(t-1)}]_0^{100} + \left( [gate_{ij(t)}]_0^\infty \times gateweight \right) \\ & + \left( [trace_{ij(t-1)} - tracethresh]_0^{0.01} \times traceself \right) \quad (A5) \end{aligned}$$

When a trace node *trace<sub>ij</sub>* crosses threshold *tracethresh*, it becomes strongly self-excitatory (e.g., *traceself* is set at 10,000) and thus is self-sustained at a ceiling value of 100. Restricting the value of the difference *trace<sub>ij(t)</sub> - tracethresh* to the range [0 - .001] and then multiplying by a large value implements an all-or-none attractor dynamic, which is necessary because of the coarse time step. Parameter *gateweight* is 0.014.

When any trace node *j* has entered its attractor state, the corresponding token *j* is then considered bound to type *i* (it is not necessary to simulate tokens explicitly in this abstract representation). Because the time steps of our simulation are coarse, we implement hard winner-take-all behavior between the trace nodes for a single token, rather than simulate it through lateral inhibition. Thus, as soon as *trace<sub>ij(t)</sub>* crosses threshold, all other trace nodes for the token *j* are immediately suppressed on that time step.

To ensure that a single type presentation is bound to only a single token, all gates for type *i* are suppressed until that type node becomes nearly inactive. This is implemented through a set of self-excitatory nodes controlled by the following activation equation:

$$\begin{aligned} gateshutoff_{i(t)} = & (gateshutoff_{i(t-1)} \times gsleak) \\ & + \left( [gateshutoff_{i(t-1)} - gsthresh]_0^{0.01} \times gsweight \right) + tbound_{i(t)} \\ & + \left( [type_{i(t)} - gstypethresh]_0^{0.01} \times gssustain \right) \quad (A6) \end{aligned}$$

When a token *j* is bound to type *i* (i.e., *trace<sub>ij</sub>* exceeds *tracethresh*), the *gateshutoff* node for type *i* receives a brief pulse of input to push it into an attractor state (*tbound<sub>i(t)</sub>* = 1.0 for one step). This *gateshutoff* node suppresses gates for type *i*. As long as the type node *i* remains above *gstypethresh*, *gateshutoff<sub>i(t)</sub>* receives sufficient input (from both itself and the type node) to stay in an attractor. Parameter *gssustain* is set at 30. As soon as the type node dips below *gstypethresh* = 4, the attractor state collapses and the system becomes ready to encode a second instance of type *i*. This circuit ensures that the system generally behaves sensibly during rapid serial visual presentation with respect to repetitions; an unbroken presentation of a target produces only a single tokenized representation of that item. The visual input driving the type node has to switch off at the input layer if the system is to encode a second tokenized representation of the same item. Parameter *gsleak* is .7, *gsthresh* is 1.2, and *gsweight* is 100.

The complete connectivity of nodes within the binding pool is shown in Figure 21, separated into two parts for clarity. Figure 21A depicts the interconnectivity for binding units for two types and one token. Figure 21B depicts binding units for one type and two tokens.

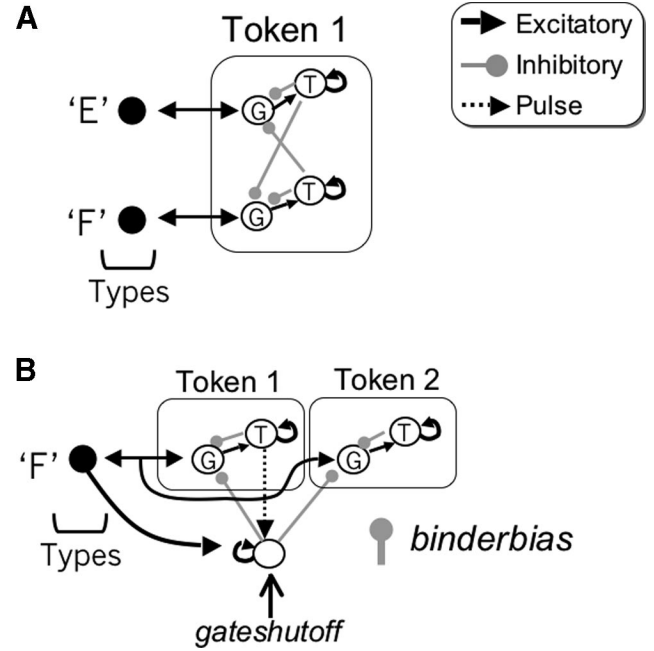


Figure 21. The complete connectivity of the binding pool, illustrating (A) how two types compete for a single token and (B) how a type that has been encoded is prevented from being encoded a second time until it has ceased to be active. Also shown (B) is the pattern of bias inputs to the token gates that force Token 1 to complete binding prior to Token 2, provided that Token 1 has not already been bound. The *gateshutoff* node implements this behavior. When triggered by successful completion of Token 1, it becomes active and stays so until the type node *F* is no longer active. While active, it prevents gate nodes from becoming active so that *F* cannot be spuriously encoded twice from a single presentation. This mechanism comes with a cost of repetition blindness. It is not shown here, but this same inhibitory node acts across the entire set of four tokens.

## Tokens

In this implementation, trace nodes in the binding pool effectively represent tokens, because only a single feature (i.e., letter identity) is bound to a token. For more complex implementations (e.g., requiring a conjunction of features bound to a single token), an explicit implementation of tokens would be required.

## Blaster

The blaster is a single threshold node that amplifies input when above threshold.

$$\begin{aligned} blaster_{(t)} = & (blaster_{(t-1)} \times bleak) + \left( \sum_i input_{i(t)} \right. \\ & \left. \times (1 + blasteramp \times \{blaster_{(t-bdelay)}\}_{bthresh}) \right) - binhib_{(t)} \quad (A7) \end{aligned}$$

The term *bleak* is .85. Crucial to the competitive regulation of attention, the blaster amplifies its own input when above threshold (see Equation A1). The term *blasteramp* is 0.75.

The term *binhib<sub>i(t)</sub>* represents the top-down inhibition from active gate nodes. To compute this term, the activation of all gates is



summed, multiplied by  $slope = .04$ , and divided by the same value +1, to scale the values to the range [0, 1].

$$binhib_{(t)} = \frac{\sum_{ij} [gate_{ij(t)}]_0^\infty \times slope}{\sum_{ij} [gate_{ij(t)}]_0^\infty \times slope + 1} \times binhibweight \quad (A8)$$

Parameter  $binhibweight$  is 1.5.

### Retrieval

Performance is evaluated at the end of each trial by taking inventory of the tokens that are bound (i.e., active trace nodes in the binding pool). Each instance of a token corresponds to one report of the type to which it is bound. Order is determined by the order of the tokens.

### Critical Parameters

There are several critical parameters that were used to tune the model to fit the data set. (a) The strength of target input

is specified by two parameters defining upper and lower bounds on a uniform distribution that determines baseline accuracy of single target report. (b) The rate of encoding is determined by the magnitude of the gate to trace weight:  $gateweight$ . This parameter determines the length (and to some degree depth; length and depth are not independent) of the blink. (c) The strength of the inhibitory projection to the blaster from gates:  $binhibweight$  determines, primarily, the depth of the blink. (d) The weak inhibition between type nodes:  $irate$  determines the degree to which T1 performance suffers during Lag 1 sparring. (e) The delay of attentional deployment:  $bdelay$  is varied to fit the magnitude of Lag 1 sparring, with a longer delay leading to higher sparring. These parameters were varied to fit the T1 and T2/T1 accuracy data in the attentional blink (see Figure 11). Once these parameters are set, other simulation outputs, such as the propensity to produce swap errors, to be blind to repetition, or to successfully encode a string of targets, are emergent properties of the SOA and sequence of targets.

## Appendix B

### The Binding Pool and the Binding Problem

The type–token binding pool that we have implemented here requires  $M \times N$  nodes, where  $M$  is the number of types and  $N$  is the number of tokens. The size of this pool is an important issue that requires discussion of two points.

#### $M \times N$ Is Not the Combinatorial Explosion

The  $M \times N$  factor is not the same as the combinatorial explosion commonly referred to in discussion of the binding problem. In that context, binding any  $M$  type to any other type using conjunctive representations requires  $M^2$  nodes (e.g., binding red to square requires having a red-square node). Binding three types into one object (e.g., a red- and green-colored square requires three types) requires  $M^3$  nodes to represent each possible instance of an item. In comparison, the binding pool uses  $M \times N$  nodes to encode  $N$  representations in working memory (i.e., usually five or fewer) of items of arbitrary complexity (i.e., any combination of the  $M$  types can be combined into each representation).

#### Distributed Representation

This  $M \times N$  solution described here is exhaustive and inefficient in the sense that each combination of type and token is uniquely

represented by a conjunctive node. This implementation is intended as a simplification of what can be implemented as a distributed representation (O'Reilly, Busby, & Soto, 2003). Preliminary modeling work has demonstrated that a binding pool with distributed representations can be quite compact. Initial exploration of this issue, described in Wyble and Bowman (2006), prescribes a distributed implementation of the binding pool containing just 500 nodes that can store distinct bindings between three tokens and three arbitrary types from a population of 5,000 type nodes without significant interference. Thus, the binding pool of 500 nodes stores arbitrary bindings between three tokens and three of 5,000 types. Therefore, the distributed solution to this problem scales well to large-scale representational implementations, and the binding pool can be much smaller than the population of type nodes it indexes. With such an asymmetry between the size of binding pool and type nodes, a compact population of binding neurons in frontal areas could store information from a much larger area of the cortex (e.g., posterior sensory areas of the brain).

Received April 26, 2006

Revision received May 7, 2008

Accepted May 22, 2008 ■